Board of Commissioners Regular Meeting Agenda July 10, 2023 - 4:00 p.m.

Virtual Meeting Participation Information: Dial: 1-253-215-8782 Meeting ID No. 82024083048 Webinar link: <u>https://us02web.zoom.us/j/82024083048</u>



Physical Meeting Location: Pierce Transit Training Center 3720 96th Street SW Lakewood, WA 98499

A Special Study Session Meeting will be held prior to this meeting at 3:00 p.m.

Call to Order

Roll Call

Flag Salute

Presentations

1. Honoring Bill Narvaez for Operator of the Month for June 2023

Special Business

- A Resolution of the Board of Commissioners of Pierce Transit Honoring Senator Emily Randall, Representative Jake Fey, Representative Dan Bronoske, and Representative Mari Leavitt for Their Transit Support and Advocacy in Pierce County During the 2023 State Legislative Session and for Being True Champions of Transit for the Pierce County Region and Beyond
- 2. Honoring Commissioner Marty Campbell for Serving as Chair of the Board from July 2021 Through June 2023

Scott Gaines Transportation Assistant Manager

Alex Mather Government Relations Administrator

Chair Walker

Public Comment

Citizens wishing to provide comment will be given up to three minutes to comment on transit-related matters regardless of whether it is an agenda item or not. The Chair, at his or her discretion, may reduce the comment time to allow sufficient time for the Board to conduct business.

To request to speak virtually during public comment, please press the Raise Hand button near the bottom of your Zoom window or press *9 on your phone. If speaking in person, please sign in at the table at the back of the room. Your name or the last four digits of your phone number will be called out when it is your turn to speak. Written comments may also be emailed to <u>Djacobson@piercetransit.org</u>.

Public Hearing

- 1. <u>Proposed 2023-2028 Transit Development Plan</u> and Public Hearing Notice
- 2. Title VI Equity Analysis for Route 101 Gig Harbor Trolley Temporary Service Reduction Presentation and Public Hearing Notice

Erik Jaszewski Senior Planner

Tina Lee Planning Manager

Consent Agenda

- 1. Approval of Vouchers: June 1-30, 2023
- 2. 2023 Q2 Sole Source/Contracts Executed Over \$100,000
- 3. Approval of Minutes: June 12, 2023, Regular Board Meeting

Action Agenda

1.	FS 2023-026, Adoption Title VI Equity Analysis for Temporary Suspension of Route 101, Gig Harbor Trolley Service	Tina Lee Planning Manager
2.	FS 2023-027, Authority to Increase the 2023 Capital Budget, Project No. 638 Bus Fleet Replacement 2023, and Authorize the Chief Executive Officer to Execute a Contract with Gillig, LLC, Contract No. 1712, for the Purchase of Fifteen (15) Forty-Foot, Low Floor, Compressed Natural Gas (CNG) Replacement Buses	Marah Harris Fleet Manager
3.	FS 2023-028, Authority to Purchase 10 Tesla, Model Y, Relief Replacement Vehicles and 15 Model Y, Long Range Replacement Vanpool Vehicles Utilizing the Washington State Department of Enterprise Systems (DES) Contract No. 0591	Brenda Lacey Warranty Coordinator
Staff U	odates	
1.	CEO's Report	Mike Griffus Chief Executive Officer
Informa	ational Items	
1.	Chair Report	Chair Walker
1. 2.		Chair Walker Vice Chair Roscoe
-	Chair Report	
2. 3.	Chair Report Sound Transit Update	Vice Chair Roscoe

Handouts: MOBI Project – Status and Funding Report – July 2023 2023 Q1 Public Safety Report

Pierce Transit does not discriminate on the basis of disability in any of its programs, activities, or services. To request this information in an alternative format or to request a reasonable accommodation, please contact the Clerk's Office at 253.581.8066, before 4:00 p.m., no later than the Thursday preceding the Board meeting.



Operator of the Month June 2023



Bill Narvaez

June 2023

- Operator since 1996
- Outstanding Safety Record
- Excellent Customer Service

Meet one of Pierce Transit's finest drivers. TRANSIT OPERATOR OF THE MONTH Bill





"I find it rewarding being part of an organization that provides such essential services to the public."



PierceTransit

State Legislative Update

July 10, 2023

General Overview

2023 State Legislative Session

- 105-day session; the first in the biennium
- Legislators spent time developing capital, transportation and operating budgets for the 2023-25 biennium, debating and passing legislation.
- 2,156 bills were introduced; only 487 were passed and signed by the governor.
- Democrats held the majority in both chambers, as well as the Governor's office: 58-40 in the House, 29-20 in the Senate.

Legislative Priorities

2023 State Legislative Session

- Secure \$250K to support a Public Safety/ Behavioral Health co-responder program
- Amend Paid Family Medical Leave practices to allow employers
 to view number of PFML hours reported by employees
- Allow PTBAs the authority to produce, use and sell green electrolytic hydrogen
- Grant Public Transportation Benefit Areas (PTBA) the authority to become limited authority law enforcement agencies

Achievements

2023 State Legislative Session

- Secure \$250K to launch a transit Public Safety/ Behavioral Health co-responder program
- PTBAs granted authority to produce, use, and sell green electrolytic hydrogen
- Communication channels between PFML program and employers created to ensure effective administration of benefits

Funding Achievements

\$21.14M Secured For Local Public Transit in Pierce County

Project	Final Negotiated Budget
Port of Tacoma Runner Service	\$568,000
Spanaway Transit Center Phase II	\$7.1M
BRT Roundabout at 121 st	\$2.3M
BRT Roundabout at S. 96 th St.	\$3.8M
Puyallup Runner Service	\$774,000
SR 7 Park & Ride, Bus	\$500 <i>,</i> 000
SR 7 BRT Corridor Stations	\$650,000
Zero Emission Grid Expansion & Resiliency Planning	\$450 <i>,</i> 000
High-Capacity Transit Service Expansion (Move Ahead)	\$5.0M Page 7 of 83

What happens next?

2023 Interim & Next Steps

- Committees will convene during the interim to discuss relevant issues that will be considered during the 2024 session.
- Next session will be a short, 60-day session, where legislators will develop supplemental budgets to address emergencies, fund some small projects.
- All bills that died at the end of the 2023 session will be automatically reintroduced in January 2024.

Interim Strategy

2023 Interim & Next Steps

- Successful passage of Move Ahead Washington
 - Provided \$8.3M, 16-Year Annual Dependable Revenue
 - Expanded access through new Free Youth Transit Pass
 - Added \$10M for future Bus Rapid Transit System
- Retained \$15M from Connecting WA for Bus Rapid Transit

Interim Strategy

2023 Interim & Next Steps


- Post-session briefing with legislative delegation
- Work with department staff to identify issues to address during the 2024 session
- WSTA 3rd and 4th quarter board meetings
- Finalize a 2024 legislative agenda by November

Transit Champions

2023 State Legislative Session







Rep. Jake Fey



Rep. Mari Leavitt



Rep. Dan Bronoske

Questions?

Thank you!

Page 12 of 83

RESOLUTION NO. 2023-006

A RESOLUTION of the Board of Commissioners of Pierce Transit Honoring Senator Emily Randall, Representative Jake Fey, Representative Dan Bronoske and Representative Mari Leavitt for Their Transit Support and Advocacy in Pierce County During the 2023 State Legislative Session and for Being True Champions of Transit for the Pierce County Region and Beyond

WHEREAS, Pierce Transit's legislative champions, Senator Emily Randall, Representative Jake Fey, Representative Dan Bronoske and Representative Mari Leavitt demonstrated above and beyond support for Pierce Transit and public transportation in Pierce County during the 2023 state legislative session, providing funding through the 2023-25 biennium; and

WHEREAS these Transit Champions continue to bring transportation stakeholders together to find solutions for more accessible, inclusive, and equitable infrastructure and public transportation across the state for all communities; and

WHEREAS, under the leadership of Senator Randall, Representative Bronoske and Representative Leavitt, Pierce Transit celebrates receiving \$250,000 to establish a new Public Safety and Behavioral Health Co-Responder program which will provide a policing alternative to incidents on and around the public transit system while protecting access and services for our transit community; and

WHEREAS, Pierce Transit received \$21.14 million from the state Transportation Budget to support nine public transportation projects and services in Pierce County; and

WHEREAS, in alignment with Pierce Transit's climate commitment goals, Pierce Transit has been authorized to produce, use, and sell green electrolytic hydrogen should they chose to do so; and

NOW THEREFORE, BE IT RESOLVED by the Board of Commissioners of Pierce Transit as follows:

<u>Section 1</u>. The Board of Commissioners commends the 2023 State Legislative Champions for all their work and the value they delivered to Pierce Transit and the people of South Puget Sound.

ADOPTED by the Board of Commissioners of Pierce Transit at their regular meeting thereof held on the 10th day of July 2023.

PIERCE TRANSIT

Kristina Walker, Chair Board of Commissioners

1

ATTEST/AUTHENTICATED

1

Deanne Jacobson, CMC Clerk of the Board



PIERCE TRANSIT NOTICE OF PUBLIC HEARING PROPOSED TRANSIT DEVELOPMENT PLAN: 2023-2028

A public hearing will be held as part of the Board of Commissioners' meeting on Monday, July 10, 2023. The Board meeting begins at 4:00 p.m. and members of the public may attend the meeting in person or virtually through Zoom.

The purpose of this hearing is to receive public comment on Pierce Transit's draft edition of the Transit Development Plan (TDP) covering 2023-2028. The proposed plan may be viewed at https://www.piercetransit.org/documents/.

Details on how to provide comments during the public hearing can be located on the July 10, 2023, meeting agenda by visiting <u>https://www.piercetransit.org/board-meetings/</u> after July 5, 2023. Those wishing to submit written comments may send comments to Erik Jaszewski, Senior Planner, via email at <u>ejaszewski@piercetransit.org</u> or via mail at 3701 96th Street SW, Lakewood, WA 98499, no later than Monday, July 10, 2023.

Pierce Transit's TDP report looks back at work accomplished in 2022 and looks forward at planned agency activities from 2023 through 2028. The report describes the agency's services and operations; goals and strategies; performance measures; TDP consistency with other plans; planned service and operating changes; planned capital expenses; multiyear financial plans; and projects of regional significance. The TDP is submitted to the Washington State Department of Transportation (WSDOT) annually. The TDP is scheduled for formal adoption at the August 14, 2023, Board of Commissioners meeting.

American Disability Act (ADA) accommodations are available with a 72-hour notice. Please contact the Clerk's office at (253) 581-8066, or <u>Djacobson@piercetransit.org</u> for special accommodations.

Dated this 28th day of June 2023.

Deanne Jacobson, Clerk of the Board

Published in the Tacoma Daily Index and Tacoma News Tribune on June 29, 2023.





2023-2028 **Transit Development Plan**

Transit Development Plan Draft

Public Hearing – July 10, 2023

Pierce Transit

Background

- Required under State law (RCW 35.58.2795)
- Updated annually
- Six-year time horizon
- Due to WSDOT by Sep 1, 2023



TDP Sections

- Looking Back: 2022 In Review
- Description of Service Area, Operations, and Facilities
- State and Agency Goals, Objectives, and Action Strategies
- Local Performance Standards and Measures
- Plan Consistency
- Planned Service and Operating Changes
- Planned Capital Expenses
- Multiyear Financial Plan
- Projects of Regional Significance
- Appendix Unfunded Needs



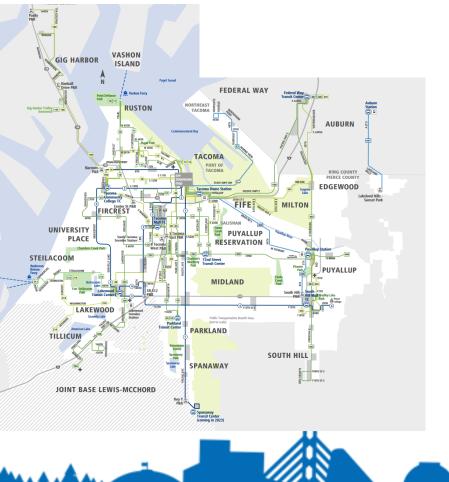


Looking Back: 2022 In Review

- Free transit for youth
- Upgraded NextGEN ORCA
- Spanaway Transit Center groundbreaking
- Service recovery from COVID-19 59% of pre-pandemic levels
- Spanaway Runner launch
- Zero emissions bus fleet transition planning
- Security and safety enhancements



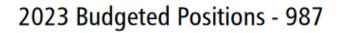
Service Area, Operations, and Facilities

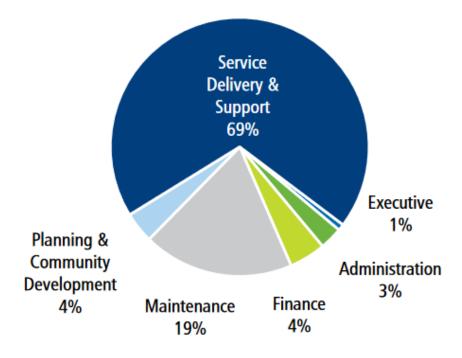


- 292 square mile service area covering 70% of Pierce County population
- 13 cities and towns, unincorporated Pierce County
- Fixed Route Bus
- SHUTTLE ADA Paratransit
- Vanpool
- Runner



Changing Lives, One Ride at a Time





	**		
BUS	VANPOOL	SHUTTLE	RUNNER
4,946,334 Annual Passenger Boardings 4,816,628 Annual Miles Traveled 16,228 Average Weekday Boardings	382,751 Annual Passenger Boardings 3,028,154 Annual Miles Traveled 1,443 Average Weekday Boardings	211,890 Annual Passenger Trips 1,965,043 Annual Miles Traveled 718 Average Weekday Boardings	5,620 Trips



Goals & Objectives

- Economic Development and Vitality
- Preservation
- Safety
- Mobility
- Service Excellence
- Sustainability, Environment, and Health

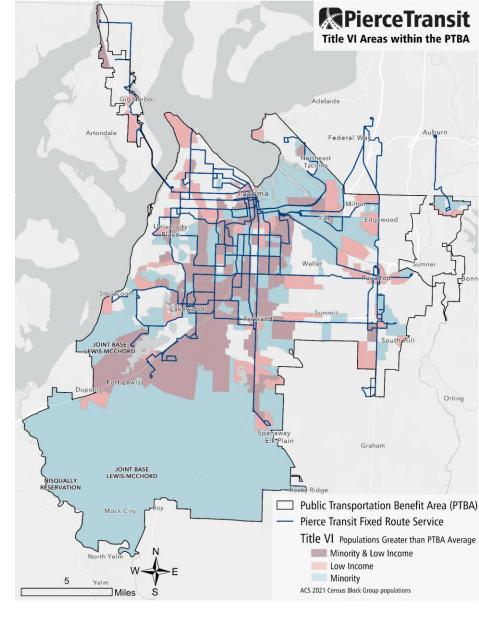
- Stewardship
- Financial Responsibility and Stability
- Customer and Community Focused
- Culture of Excellence and Innovation
- Diversity, Equity, and Inclusion



Performance Measures

- Service hours
- Service miles
- On-time performance
- Boardings
- Reliability
- Crowding
- Cost effectiveness
- Preventable accidents
- Customer feedback
- Equity
- ...and more!

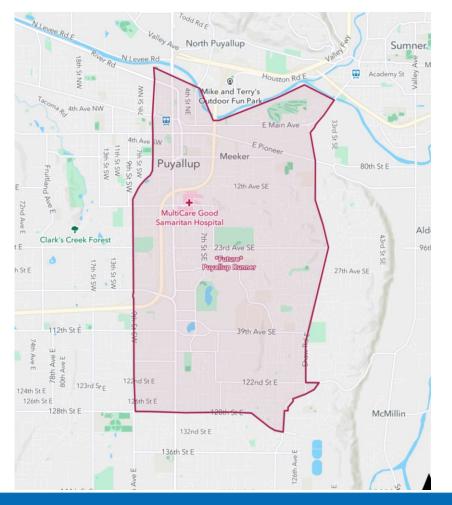






Service and Operating Changes

- Service Allocation Recovery Plan
- Stream Community Line Bus Rapid Transit
- Accommodating vanpool demand
- Adding Runner zone in Puyallup
- Bus operators and mechanics labor challenges
- ORCA LIFT
- Destination 2045 Long Range Plan





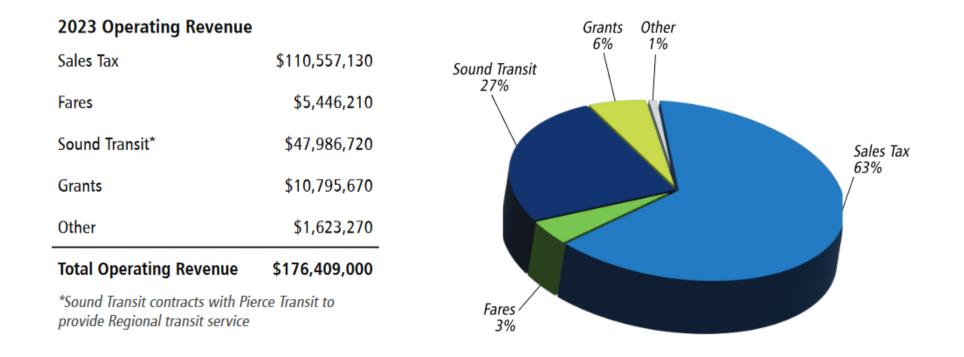
Planned Capital Expenses

- New and replacement vehicles, zero emission vehicles
- Maintenance & Operations Base Improvements
- Stream Community Line Bus Rapid Transit
- Bus shelter replacements
- Spanaway Transit Center





Multiyear Financial Plan





Public Engagement

- Social media, website, news release, e-newsletter
- CTAG members and Pierce Transit Board members
- Email to interested parties list (1,000+ contacts)
- Local jurisdictions in service area
- Planning and transportation staff in service area









- Draft available at piercetransit.org/documents
- Comments due July 10 to...

Erik Jaszewski, Senior Planner ejaszewski@piercetransit.org 3701 96th Street SW, Lakewood, WA 98499





PIERCE TRANSIT NOTICE OF PUBLIC HEARING TITLE VI SERVICE EQUITY ANALYSIS ROUTE 101 GIG HARBOR TROLLEY TEMPORARY SERVICE REDUCTION

A public hearing will be held as part of the Board of Commissioners Regular Meeting on Monday, July 10, 2023. The Board meeting begins at 4:00 p.m. and members of the public may attend the meeting in person or virtually through Zoom.

The purpose of this hearing is to receive public comment on a temporary service reduction for Route 101, Gig Harbor Trolley. Pierce Transit is only able to operate the Gig Harbor Trolley on Thursdays and Saturdays from July 1 – August 31, 2023. This service reduction is due to operator shortages, Pierce Transit hopes to recover future service as staffing allows. Per Pierce Transit Code 1.60.010(A), all major service changes are subject to an equity analysis which includes evaluation of adverse effects on minority and low income populations.

The Board of Commissioners will consider the findings of a Title VI Service Equity Analysis and consider the reduced service levels at their July 10, 2023, meeting.

The Title VI Service Equity Analysis for Route 101 Service Reduction may be viewed on the Agency's website at <u>https://www.piercetransit.org/documents/</u>.

Details on how to attend this hearing in person or virtually can be found on the July 10, 2023, Pierce Transit Board of Commissioners meeting agenda page by visiting meetings <u>https://www.piercetransit.org/board-meetings/</u> after July 5, 2023. Those wishing to submit written comments may send comments to Tina Lee, Planning Manager, via email at <u>tlee@piercetransit.org</u>, or via mail at 3701 96th Street SW, Lakewood, WA 98499. Written comments will be received up to 5:00 p.m. July 7, 2023.

American Disability Act (ADA) accommodations are available with a 72-hour notice. Please contact the Clerk's office at (253) 581-8066, or <u>Djacobson@piercetransit.org</u> for special accommodations.

Dated this 28th day of June 2023.

Deanne Jacobson, Clerk of the Board

Published in the Tacoma Daily Index and Tacoma News Tribune on June 29, 2023.



Title VI Equity Analysis Temporary Suspension of Route 101, Gig Harbor Trolley Service

Page 30 of 83

WELCOME ABOARD

Title VI of the Civil Rights Act

"No person in the United States shall, on the grounds of race, color, or national origin, be excluded from participation in, be denied the benefits of, or be subjected to discrimination under any program or activity receiving Federal Financial assistance."





Disparate Impact: A disparate impact occurs when the **minority population** adversely affected by a fare or service change is **10% more** than the average minority population of Pierce Transit's service area.

Disproportionate Burden: A disproportionate burden occurs when the **low-income** population adversely affected by a fare or service change is **5% more** than the average low-income population of Pierce Transit's service area.

PT Code of Resolutions 1.60.010 -Legal communication requirements.

A. Pierce Transit will hold a public hearing when any fare changes lasting longer than a 6-month demonstration period are proposed or any major service changes are proposed. A major service change shall be defined as any change in service lasting 12 months or more on any individual route that would *add or* eliminate twenty percent or more of the route revenue miles or twenty percent or more of the route revenue hours. All major service changes and all non-demonstration, system-wide, fare changes will be subject to an equity analysis which includes an analysis of adverse effects on minority and low income populations.

Reieree Transit

Route 101 - Gig Harbor Trolley

- Staff shortages continue to impact service
- Worked with City of Gig Harbor to identify reduced service providing most benefit to riders & community
- 2023 seasonal service to operate July 1 August 30
- Hourly service, Thursdays & Saturdays
- Regular bus fares charged; youth ages 18 and under ride free.

and the second second		Kimball Drive I	Park & Ride.	PT TROLLEY STOPS TIMEPOINTS: Uptown Gig Harbor
PT TROLLEY	FARES		me as Bus Fares	Little Logue Tosth Shopping Center
Adult for ages 19-64	One Ride	All Day Local	All Day Regional	3 Peacock Hill & Borgen Blvd
Full Fare	\$2	\$5	\$8	LODGING
Pay with ORCA LIFT Card*	\$1	\$2.50	\$4	Harbor History Museum DOWNTOWN Stansie
Discounted for ages 65+, individuals with	One Ride	All Day Local	All Day Regional	Rosedale St G O
disabilities or Medicare card holders**	\$1	\$2.50	\$4	Grandview
Youth or ages 18 and under	FREE	encouraged t ORCA card school or mic	and older are o tap their Youth or show a high ddle school ID to they have one.	KIMBALL DRIVE PARK & RIDE Park your car and hop on the PT Irolley! You can also connect with Here Transit
Efferent and	Pay Conce	show Regional Reduc with an ORCA Pass, Monthly I (farebox does	apply at info.myorca.com/Ll ed Fare Permit when board card, Transit app, /30 Day Pass or ex s not issue change LLEY STOP SIG	Route 100 and Sound Transit Route 595. 56th St NW Store Stor
	\			SATURDAYS
	TO DOW Uptown Kimt Gig Harbor Driv Shopping Ctr Park &	vall Peacock Pr ve Hill & Ride Borgen Blvd Bor	AYS TO UPTOWN eacock Kimball Uptov Hill & Drive Gig Har gen Blvd Park & Ride Shoppin 3 2 1	TO DOWNTOWN TO UPTOWN Uptown Kimball Peacock Gip Harbor Drive Hill & Shopping Cir Park & Ride Borgen Rivd Borgen Rivd Borgen Rivd 1 2 3 3 2

Title VI Service Equity Analysis

Route 101 Temporary Suspension of Service Route 101, Gig Harbor Trolley

No Disparate Impact or Disproportionate Burden Impact identified.

Minority Proportion of Population

Disparate impact occurs when the minority population adversely affected is **10% more** than the average minority population of Pierce Transit's service area.

	Census Blocks		
Summary of Service Change	Along Route	PTBA Average	Variance
Reduction of trips operated Summer 2023	16.5%	40.5%	- 24.0%

Low Income Proportion of Population

Disproportionate Burden occurs when the low-income population adversely is 5% more than the average low-income population of Pierce Transit's service

	Census Blocks		
Summary of Service Change	Along Route	PTBA Average	Variance
Reduction of trips operated Summer 2023	4.3%	10.5%	- 6.2%

Title VI Analysis can be viewed at <u>https://www.piercetransit.org/documents/</u>.

PIERCE TRANSIT Board Payments Over \$50,000 Payments From: Jun 1, 2023 to Jun 30, 2023 Cash and Investment Balance: \$219,208,044.65

Payment Numbers CK 00380953 through CK 00381187 Wire Numbers EFT 0013906 through EFT 0014204 No Advance Travel Checks Total \$16,807,389.38

Payments in Excess of \$50,000 are as follows:

Operating Fund

operating i	Check	Vendor	Item/Service	Amount
CHK	00380953	UNIVERSAL PROTECTION SERVICE L	SEC 2 SUPS 03/31-04/27/23	116,547.00
CHK	00380992	UNIVERSAL PROTECTION SERVICE L	SEC SVC 2 SUPS 04/28-05/25/23	117,180.91
CHK	00381042	ATU LOCAL 758 CORP	EE DED PP12 2023	50,686.87
CHK	00381051	CITY TREASURER - TPU	USE FEE KIMBALL 07/23-06/24	104,236.00
CHK	00381079	SECURITY SOLUTIONS NORTHWEST I	RET SECSOL 340756 1623	3,251.25
CHK	00381088	VOYAGER FLEET SYSTEMS INC	FUEL VP CLOSE 06/01/23	77,168.27
CHK	00381092	CITY OF LAKEWOOD	POLICING SVCS 04/23	90,217.67
CHK	00381155	PIERCE COUNTY BUDGET & FINANCE	POLICING EX DUTY SVC 05/23	61,525.24
EFT	00013949	GREAT WEST RETIREMENT	DEF COMP CEO PP11 2023	68,551.94
EFT	00013950	ICMA RETIREMENT	DEF COMP LOAN PP11 2023	204,860.05
EFT	00013997	SHI INTERNATIONAL CORP	MAINT AZ GATEWY 01/01-03/31/2	209,441.17
EFT	00013998	SOUND TRANSIT	CAM RECON ADJ 2022	6,900,031.00
EFT	00014007	TRAPEZE SOFTWARE GROUP	HOSTING RIDEPRO 03/01-12/31/23	223,670.01
EFT	00014012	ASSOCIATED PETROLEUM	DIESEL FUEL USAGE	64,229.94
EFT	00014015	US BANK CORPORATE PAYMENT SYST	FEES MEDIC FIRST AID/CPR	78,063.07
EFT	00014049	LYTX INC	ANNUAL BILING STD PURCHASE	127,955.98
EFT	00014066	SOUND TRANSIT	FARES COLLECTED 05/23	69,460.93
EFT	00014077	AWC EMPLOYEE BENEFIT TRUST	ER BGLI 06.23	1,276,992.47
EFT	00014078	GREAT WEST RETIREMENT	DEF COMP CEO PP12 2023	71,252.26
EFT	00014079	ICMA RETIREMENT	DEF COMP LOAN PP12 2023	204,222.19
EFT	00014115	PACIFIC POWER PRODUCTS	BATTERY STORAGE UNITS	349,360.79
EFT	00014134	UNITED ENERGY TRADING LLC	CNG SUPPLY 05/23	110,557.95
EFT	00014139	ASSOCIATED PETROLEUM	DIESEL FUEL USAGE	51,425.41
EFT	00014161	FIRST TRANSIT	FARES COLLECTED 05/23	771,612.57
EFT	00014162	GILLIG LLC	MISC BUS INVENTORY PARTS	56,605.90
EFT	00014177	PACIFIC POWER PRODUCTS	BATTERY STORAGE UNITS	169,586.62
EFT	00014201	GREAT WEST RETIREMENT	DEF COMP CEO PP13 2023	67,056.67
EFT	00014202	ICMA RETIREMENT	DEF COMP LOAN PP13 2023	200,982.25
	or Fund 1 Total		DEI COMI ECANTI IS 2023	\$ 11,896,732.38
Capital Fun				\$ 11,030,732.30
	Check	Vendor	Item/Service	Amount
CHK	00380978	PEASE CONSTRUCTION, INC.	Const Fld Ovrhd TDS Elev 04/23	170,915.41
CHK	00381079	SECURITY SOLUTIONS NORTHWEST I	Ret SECSOL 337416 1162A	99,344.41
СНК	00381089	WSDOT	ENG/RVS SVC BRT 11/22	88,867.77
СНК	00381126	WSDOT	ENG/RVW SVC BRT 01/22-05/22	78,380.80
CHK	00381164	SEQUOYAH ELECTRIC LLC	Backfill Trench Comm Chg 06/23	178,719.70
EFT	00013978	HUITT-ZOLLARS INC.	DESIGN MOBI B6 04/29/23	270,071.35
EFT	00014016	ABSHER CONSTRUCTION COMPANY	B&O TAX MOBI F/W 04/23	378,755.76
EFT	00014028	CONSTRUCT, INC.	CONSTR CASING SYS SPANTC 05/23	188,734.57
EFT	00014041	HELIOX TECHNOLOGY NORTH AMERIC	Base Product Comm Chargers	171,085.00
EFT	00014042	HUITT-ZOLLARS INC.	Prof Svc MOBI F/W 04/01/23	57,182.37
EFT	00014055	PARAMETRIX ENGINEERING	Adv Svc GCCM BRT 04/02-04/29/2	62,156.23
EFT	00014075	WSP USA, INC.	DESIGN SVC BRT 04/01-05/05/23	258,759.56
EFT	00014089	BUD CLARY CHEVROLET	2023 Chevy Traverse 7681	239,421.00
EFT	00014092	DELL USA LP	20 DELL Latitude 5440	70,966.92
EFT	00014141	ABSHER CONSTRUCTION COMPANY	ADJ SWTR WBASE BMP F/W 05/23	500,943.31
	or Fund 9 Total			\$ 2,814,304.16
	ents in Excess of \$50,00	0.00		\$ 14,711,036.54
Jul 3, 2023			Page 1 of 2	¥ 14,711,000.04
001 0, 2020			1 490 1 012	

PIERCE TRANSIT Board Payments Over \$50,000 Payments From: Jun 1, 2023 to Jun 30, 2023 Cash and Investment Balance: \$219,208,044.65

Payment Numbers CK 00380953 through CK 00381187 Wire Numbers EFT 0013906 through EFT 0014204 No Advance Travel Checks Total \$16,807,389.38

Bank ID		Check Numbe	-	Amount Vendor Name	
1	СНК		06/01/2023	116,547.00 UNIVERSAL PROTECTION SERVICE L	
1	CHK		06/01/2023	333.33 AMPLIFIED WIRELESS SOLUTIONS I	
1	CHK		06/01/2023	530.68 AT&T	
	CHK		06/01/2023	2,075.00 ATU LOCAL 758 CORP	
l	CHK		06/01/2023	122.02 BUNCE RENTALS INC	
l	CHK		06/01/2023	581.60 CHAPTER 13 TRUSTEE	
l	CHK	00380959	06/01/2023	604.25 CITY TREASURER - TPU	
l	CHK		06/01/2023	3,243.46 COLONIAL SUPPLEMENTAL LIFE	
l	CHK	00380961	06/01/2023	158.91 COMCAST	
1	CHK		06/01/2023	158.91 COMCAST	
1	CHK	00380963	06/01/2023	250.85 COMCAST	
1	CHK	00380964	06/01/2023	73.34 COMM ON POLITICAL EDUCATION	
1	CHK	00380965	06/01/2023	403.14 CONSERVE	
1	CHK	00380966	06/01/2023	465.33 FRUITLAND MUTUAL WATER COMPANY	
1	CHK	00380967	06/01/2023	2,588.52 GENES TOWING CORP	
1	CHK	00380968	06/01/2023	477.97 GILCHRIST CHEVROLET	
1	CHK	00380969	06/01/2023	1,104.00 IAM & AW	
1	CHK	00380970	06/01/2023	220.00 INTERNAL REVENUE SERVICE	
1	CHK	00380971	06/01/2023	82.50 JAMES GUERRERO ARCHITECT	
	CHK	00380972	06/01/2023	165.00 JARROD MANES	
	CHK		06/01/2023	5,633.88 KAISER PERMANENTE	
	CHK		06/01/2023	330.44 L.N. CURTIS & SONS	
	CHK		06/01/2023	419.50 NH DEPT OF H & HS	
1	CHK		06/01/2023	1,570.14 NORTHWEST IAM BENEFIT TRUST	
1	CHK		06/01/2023	83.58 O'REILLY AUTO PARTS	
1	CHK		06/01/2023	170,915.41 PEASE CONSTRUCTION, INC.	
1	CHK		06/01/2023	406.60 PENINSULA LIGHT	
1	CHK		06/01/2023	5,197.83 PUGET SOUND ENERGY	
1	CHK				
1			06/01/2023	5,214.80 SM STEMPER ARCHITECTS PLLC	
	CHK		06/01/2023	5,124.47 TACOMA MALL PARTNERSHIP	
1	CHK		06/01/2023	250.00 TX CHILD SUPPORT SDU	
1	CHK		06/01/2023	1,218.83 UNITED WAY OF PIERCE COUNTY	
1	CHK		06/01/2023	80.02 VERIZON WIRELESS	
1	CHK		06/01/2023	2,070.98 VERIZON WIRELESS	
1	CHK		06/01/2023	596.67 EMPLOYMENT SECURITY DEPT WASHI	
1	CHK		06/01/2023	20,000.00 WILD GRAVITY LLC	
1	CHK	00380989	06/01/2023	441.41 WURTH USA INC	
1	CHK	00380990	06/08/2023	2,851.20 AAA FIRE PROTECTION INC	
1	CHK	00380991	06/08/2023	2,750.00 ACT INC	
1	CHK	00380992	06/08/2023	117,180.91 UNIVERSAL PROTECTION SERVICE L	
1	CHK	00380993	06/08/2023	28.22 AT&T	
1	CHK	00380994	06/08/2023	19,300.00 CABBROS CLEANING SERVICE LLC	
1	CHK	00380995	06/08/2023	70.36 CENTURY LINK	
1	CHK		06/08/2023	84.73 CENTURY LINK	
1	CHK		06/08/2023	485.29 CITY OF GIG HARBOR	
1	CHK		06/08/2023	25,220.27 CITY OF PUYALLUP	
1	CHK		06/08/2023	3,927.05 CITY TREASURER - TPU	
1	CHK		06/08/2023	55.59 CITY TREASURER - TPU	
1	CHK		06/08/2023	163.85 COMCAST	
1	CHK		06/08/2023	158.91 COMCAST	
1	CHK		06/08/2023	743.83 COPIERS NORTHWEST INC	
1	CHK			1,638.60 DAVIS DOOR	
			06/08/2023		
1	CHK		06/08/2023		
1	CHK		06/08/2023	1,781.00 DM RECYCLING CO INC	
1	CHK		06/08/2023	31.93 FEDERAL EXPRESS CORP	
1	CHK		06/08/2023	50.00 FORMFOX, INC.	
	CHK		06/08/2023	1,178.76 GENES TOWING CORP	
1	CHK		06/08/2023	282.18 GILCHRIST CHEVROLET	
	CHK		06/08/2023	394.74 HARBOR FREIGHT TOOLS	
	CHK		06/08/2023	7,003.69 HAROLD LEMAY ENTERPRISES	
	CHK		06/08/2023	11,156.29 HDR ENGINEERING INC	
l	CHK	00381014	06/08/2023	37.59 HOME DEPOT CREDIT SERVICES	
1	CHK	00381015	06/08/2023	115.00 HONG KIM	
1	CHK	00381016	06/08/2023	2,078.91 HULTZ BHU ENGINEERS INC.	
1	CHK		06/08/2023	3,959.87 KING COUNTY FINANCE	
1	CHK		06/08/2023	120.95 LAKEWOOD FORD	
1	CHK		06/08/2023	387.00 LEMAY MOBILE SHREDDING	
1	CHK		06/08/2023	69.08 MCMASTER-CARR SUPPLY	
1	CHK		06/08/2023	1,087.89 NELSON TRUCK	
1	CHK		06/08/2023	357.00 OCCUPATIONAL HEALTH CENTERS OF	
	ULIV			74.71 ODP BUSINESS SOLUTIONS LLC	
	CUV				
1 1	CHK CHK		06/08/2023 06/08/2023	1,957.08 OLYMPIC COLLECTION INC	

01	СНК	00381025	06/08/2023
01	CHK	00381026	06/08/2023
01	CHK	00381020	06/08/2023
• ·			
01	CHK	00381028	06/08/2023
01	CHK	00381029	06/08/2023
01	CHK	00381030	06/08/2023
01	CHK	00381031	06/08/2023
01	CHK	00381032	06/08/2023
01	CHK	00381033	06/08/2023
01	CHK	00381034	06/08/2023
01	CHK	00381035	06/08/2023
01	CHK	00381036	06/08/2023
01	CHK	00381037	06/08/2023
01	CHK	00381038	06/08/2023
01	CHK	00381039	06/08/2023
01	CHK	00381040	06/08/2023
01	CHK	00381041	06/15/2023
01	CHK	00381041 00381042	06/15/2023
		00381042	
01	CHK		06/15/2023
01	CHK	00381044	06/15/2023
01	CHK	00381045	06/15/2023
01	CHK	00381046	06/15/2023
01	CHK	00381047	06/15/2023
01	CHK	00381048	06/15/2023
01	CHK	00381049	06/15/2023
01	CHK	00381050	06/15/2023
01	СНК	00381051	06/15/2023
01	CHK	00381052	06/15/2023
01	CHK	00381053	06/15/2023
01	CHK	00381054	06/15/2023
01	СНК	00381055	06/15/2023
01	CHK	00381056	06/15/2023
01	CHK	00381057	06/15/2023
01	CHK	00381058	06/15/2023
01	CHK	00381059	06/15/2023
01	CHK	00381060	06/15/2023
01	CHK	00381060	06/15/2023
01	CHK		06/15/2023
		00381062	
01	CHK	00381063	06/15/2023
01	CHK	00381064	06/15/2023
01	CHK	00381065	06/15/2023
01	CHK	00381066	06/15/2023
01	CHK	00381067	06/15/2023
01	CHK	00381068	06/15/2023
01	CHK	00381069	06/15/2023
01	CHK	00381070	06/15/2023
01	CHK	00381071	06/15/2023
01	CHK	00381072	06/15/2023
01	CHK	00381073	06/15/2023
01	CHK	00381074	06/15/2023
01	CHK	00381075	06/15/2023
01	CHK	00381076	06/15/2023
01	CHK	00381077	06/15/2023
01	CHK	00381078	06/15/2023
01	СНК	00381079	06/15/2023
01	CHK	00381080	06/15/2023
01	CHK	00381081	06/15/2023
01	CHK	00381082	06/15/2023
01	CHK	00381083	06/15/2023
01	CHK	00381084	06/15/2023
01	CHK	00381085	06/15/2023
01	CHK	00381086	06/15/2023
01	CHK	00381087	06/15/2023
01	CHK	00381088	06/15/2023
01	СНК	00381088	06/15/2023
	CHK		
01		00381090	06/15/2023
01	CHK	00381091	06/15/2023
01	CHK	00381092	06/22/2023
01	CHK	00381093	06/22/2023
01	CHK	00381094	06/22/2023
01	CHK	00381095	06/22/2023
01	CHK	00381096	06/22/2023
01	CHK	00381097	06/22/2023
01	CHK	00381098	06/22/2023
01	CHK	00381099	06/22/2023
01	CHK	00381100	06/22/2023
01	CHK	00381101	06/22/2023
01	CHK	00381102	06/22/2023
01	CHK	00381103	06/22/2023
01	CHK	00381104	06/22/2023
01	CHK	00381105	06/22/2023
01	CHK	00381106	06/22/2023
01	CHK	00381107	06/22/2023
01	CHK	00381108	06/22/2023
01	CHK	00381108	06/22/2023
01	CHK	00381109	06/22/2023
51	O III	00001110	JUILLILULU

600.00	OLYMPIC SPORTS & SPINE PLLC
	PIERCE COUNTY BUDGET & FINANCE
	PREMIER MEDIA GROUP
	PUGET SOUND ENERGY
	REX PEGG FABRICS INC SHERWIN-WILLIAMS (LKWD, CEDR)
	SHERWIN-WILLIAMS (S TAC WAY)
	SIMON AND COMPANY INC
	SNAP-ON TOOLS - Robert Mustain
	SSMC CASE MANAGEMENT
	SM STEMPER ARCHITECTS PLLC
420.00 280.08	T-MOBILE USA, INC
	UNITED SITE SERVICES (Everson)
	U S POSTAL SVC (PRMT RENEW)
	WA ST DEPT OF L&I - ELEVATOR
	AT&T
	ATU LOCAL 758 CORP TRUAX PATIENT SERVICES
	BUILDERS EXCHANGE OF WA
	CENTURY LINK
8,865.91	CENTURY LINK
	CHAPTER 13 TRUSTEE
	CITY OF FEDERAL WAY
	CITY OF PUYALLUP CITY TREASURER - TPU
	CITY TREASURER - TPU
	COMCAST
	COMCAST
	CONSERVE
	CSCHED CWA INC
10,509.00	
	ENERGY SYSTEMS MANAGEMENT/TRS
5.10	FEDERAL EXPRESS CORP
	GARY JACOBSON
	INTERNAL REVENUE SERVICE
	LANGUAGE LINE SERVICES LEVEL 3 (CENTURY LINK)
	LEVEL 3 (CENTURY LINK)
	LOOMIS ARMORED US LLC
825.15	LOWE'S COMPANIES INC
	MAC TOOLS - MIKE DUNHAM
	NATIONAL BARRICADE COMPANY LLC
	NELSON TRUCK NH DEPT OF H & HS
	NORBAR TORQUE TOOLS
264.70	ODP BUSINESS SOLUTIONS LLC
	PACIFIC TORQUE
	PENINSULA LIGHT
	PURCELL TIRE & RUBBER COMPANY PUYALLUP SUMNER CHAMBER OF COM
	QUADIENT INC
	REFRIGERATION SUPPLY DIST
102,595.66	SECURITY SOLUTIONS NORTHWEST I
	SHERWIN-WILLIAMS (S TAC WAY)
	TARA DUNFORD CPA
	TERMINIX COMMERCIAL TERMINIX COMMERCIAL
	TX CHILD SUPPORT SDU
173.28	ULINE
	UNITED SITE SERVICES (Everson)
88.867.77	VOYAGER FLEET SYSTEMS INC WSDOT
	EMPLOYMENT SECURITY DEPT WASHI
2,337.94	WALTER E NELSON CO.
	CITY OF LAKEWOOD
	CITY TREASURER - TPU
	CITY TREASURER - TPU COMCAST
	COMCAST
	CUDA WASHINGTON
	CUSTOM TRAINING GROUP INC
	DAILY JOURNAL OF COMMERCE INC
	ERIN JONES GENES TOWING CORP
	GILCHRIST CHEVROLET
	HAUGEN GRAPHICS
16.68	JOHNSTONE SUPPLY
	LAKEWOOD FORD
	LEVEL 3 (CENTURY LINK) MATERIALS TESTING & CONSULTING
	MCMASTER-CARR SUPPLY
	MULTICARE HEALTH SYSTEM

01	СНК	00381111	06/22/2023
01	CHK	00381112	06/22/2023
01	CHK	00381113	06/22/2023
01	CHK	00381114	06/22/2023
01	CHK	00381115	06/22/2023
01	CHK	00381116	06/22/2023
01	CHK	00381117	06/22/2023
01	CHK	00381118	06/22/2023
01	CHK	00381119	06/22/2023
01	CHK	00381120	06/22/2023
01	CHK	00381121	06/22/2023
01	CHK	00381122	06/22/2023
01	CHK	00381123	06/22/2023
01	CHK	00381124	06/22/2023
01	СНК	00381125	06/22/2023
01	СНК	00381126	06/22/2023
01	CHK	00381127	06/22/2023
01	СНК	00381128	06/22/2023
01	СНК	00381129	06/29/2023
01	СНК	00381130	06/29/2023
01	CHK	00381131	06/29/2023
01	CHK	00381132	06/29/2023
01	CHK	00381133	06/29/2023
01	CHK	00381134	06/29/2023
01	CHK	00381135	06/29/2023
01	CHK	00381136	06/29/2023
01	CHK	00381137	06/29/2023
01	CHK	00381138	06/29/2023
01	CHK	00381139	06/29/2023
01	CHK	00381140	06/29/2023
01	CHK	00381141	06/29/2023
01	CHK	00381142	06/29/2023
01	CHK	00381143	06/29/2023
01	CHK	00381144	06/29/2023
01	CHK	00381145	06/29/2023
01	CHK	00381146	06/29/2023
01	CHK	00381147	06/29/2023
01	CHK	00381148	06/29/2023
01	CHK	00381149	06/29/2023
01	CHK	00381150	06/29/2023
01	CHK	00381151	06/29/2023
01	CHK	00381152	06/29/2023
01	CHK	00381153	06/29/2023
01	CHK	00381154	06/29/2023
01	СНК	00381155	06/29/2023
01	CHK	00381156	06/29/2023
01	CHK	00381157	06/29/2023
01	CHK	00381158	06/29/2023
01	CHK	00381159	06/29/2023
01	CHK	00381160	06/29/2023
01	CHK	00381161	06/29/2023
01	CHK	00381162	06/29/2023
01	CHK	00381163	06/29/2023
01	CHK	00381164	06/29/2023
01	CHK	00381165	06/29/2023
01	CHK	00381166	06/29/2023
01	CHK	00381167	06/29/2023
01	CHK	00381168	06/29/2023
01	CHK	00381169	06/29/2023
01	CHK	00381170	06/29/2023
01	CHK	00381171	06/29/2023
01	CHK	00381172	06/29/2023
01	CHK	00381173	06/29/2023
01	CHK	00381174	06/29/2023
01	CHK	00381175	06/29/2023
01	CHK	00381176	06/29/2023
01	CHK	00381177	06/29/2023
01	CHK	00381178	06/29/2023
01	CHK	00381179 00381180	06/29/2023 06/29/2023
01	CHK		
01	CHK CHK	00381181 00381182	06/29/2023 06/29/2023
01			
01	CHK CHK	00381183 00381184	06/29/2023 06/29/2023
01	СНК	00381184 00381185	06/29/2023
01		00381185	06/29/2023
01	CHK	00381186	06/29/2023
01 01	CHK EFT	00381187 00013906	06/29/2023 06/01/2023
01	EFT	00013906	06/01/2023
01	EFT	00013907	06/01/2023
01	EFT	00013908	06/01/2023
01	EFT	00013909	06/01/2023
01	EFT	00013910	06/01/2023
01	EFT	00013911	06/01/2023
01	EFT	00013912	06/01/2023
01	EFT	00013913	06/01/2023

	O'REILLY AUTO PARTS
	ODP BUSINESS SOLUTIONS LLC PARKLAND LIGHT & WATER CO
	PURCELL TIRE & RUBBER COMPANY
	REX PEGG FABRICS INC
	ROBERT BARNEY SCHINDLER ELEVATOR CORPORATION
	SNAP-ON INDUSTRIAL ICSC
	SNAP-ON TOOLS - Robert Mustain SOFTHQ INC.
	STANTEC
	LAMAR ADVERTISING CO TRUVIEW BSI LLC
246.70	
	UNITED SITE SERVICES (Everson)
78,380.80 1,221.71	WURTH USA INC
	ZOHO CORPORATION
	AAA FIRE PROTECTION INC ASIA PACIFIC CULTURAL CENTER
545.89	AT&T
	ATU LOCAL 758 CORP BUNCE RENTALS INC
313.38	CHAPTER 13 TRUSTEE
	CITY OF MILTON CITY OF PUYALLUP
	CITY TREASURER - TPU
	CITY TREASURER - TPU
	COMCAST CONSERVE
4,770.81	GENES TOWING CORP
	GILCHRIST CHEVROLET GREAT PROMOTIONS
5,875.39	HDR ENGINEERING INC
	INTERNAL REVENUE SERVICE INTERWEST METALS INC
	RPAI US MANAGEMENT LLC
	LEGEND DATA SYSTEMS -LEGEND ID
	M2 PROJECT LLC NORTH PIERCE COUNTY COMMUNITY
	O'REILLY AUTO PARTS
	ODP BUSINESS SOLUTIONS LLC PACIFIC OUTDOOR ADVERTISING LL
431.17	PENINSULA LIGHT
	PIERCE COUNTY BUDGET & FINANCE PUYALLUP MAIN STREET ASSOC
	PUGET SOUND ENERGY
	PURCELL TIRE & RUBBER COMPANY RAINIER SUPPLY
	REX PEGG FABRICS INC
	RIDER LEVETT BUCKNALL LTD
	SCA PACIFIC INC SEATTLE PUMP & EQUIPMENT
,	SEQUOYAH ELECTRIC LLC
	SNAP-ON TOOLS - Robert Mustain SUBTERRA INC
5,124.47	TACOMA MALL PARTNERSHIP
	LAMAR ADVERTISING CO TRANSWORLD SYSTEMS INC
351.81	ULINE
	UNITED SITE SERVICES (Everson) VERIZON WIRELESS
	VERIZON WIRELESS
	VERIZON WIRELESS VERIZON WIRELESS
	VERIZON WIRELESS
	VERIZON WIRELESS
	VERIZON WIRELESS VERIZON WIRELESS
1,251.33	VERIZON WIRELESS
	VERIZON WIRELESS VERIZON WIRELESS
2,125.56	VERIZON WIRELESS
	VERIZON WIRELESS
	VERIZON WIRELESS VERIZON WIRELESS
	EMPLOYMENT SECURITY DEPT WASHI
	A & E IMAGING ALL STARZ STAFFING AND CONSULT
2,973.12	AMAZON CAPITAL SERVICES INC
	CONTINENTAL BATTERY COMPANY BRIDGESTONE AMERICA
1,500.00	CONFLICT MANAGEMENT STRATEGIES
	CUMMINS INC DYNAMIC LANGUAGE
	EUROFINS TESTOIL INC

01	EFT	00013915	06/01/2023
01	EFT	00013916	06/01/2023
01	EFT	00013917	06/01/2023
01	EFT	00013918	06/01/2023
01	EFT	00013919	06/01/2023
01	EFT	00013920	06/01/2023
01	EFT	00013921	06/01/2023
01	EFT	00013922	06/01/2023
01	EFT	00013923	06/01/2023
01	EFT	00013924	06/01/2023
01	EFT	00013925	06/01/2023
01	EFT	00013926	06/01/2023
01	EFT	00013927	06/01/2023
01	EFT	00013928	06/01/2023
01	EFT	00013929	06/01/2023
01	EFT	00013930	06/01/2023
01	EFT	00013931	06/01/2023
01	EFT	00013932	06/01/2023
01	EFT	00013933	00/04/0000
01	EFI		06/01/2023
01	EFT	00013934	06/01/2023
01	EFT	00013935	06/01/2023
01	EFT	00013936	06/01/2023
01	EFT	00013937	06/01/2023
01	EFT	00013938	06/01/2023
01	EFT	00013939	06/01/2023
01	EFT	00013940	06/01/2023
01	EFT	00013941	06/01/2023
01	EFT	00013942	06/01/2023
01	EFT	00013943	06/01/2023
01	EFT	00013944	06/01/2023
01	EFT	00013945	06/01/2023
01	EFT	00013946	06/01/2023
01	EFT	00013947	06/01/2023
01	EFT	00013948	06/01/2023
01	EFT	00013949	06/02/2023
01	EFT	00013950	06/02/2023
01	EFT	00013951	06/02/2023
01	EFT	00013952	06/02/2023
01	EFT	00013953	06/02/2023
01	EFT	00013954	06/08/2023
01	EFT	00013955	06/08/2023
01	EFT	00013956	06/08/2023
01	EFT	00013957	06/08/2023
01	EFT	00013958	06/08/2023
01	EFT	00013959	06/08/2023
01	EFT	00013960	06/08/2023
01	EFT	00013961	06/08/2023
01	EFT	00013962	06/08/2023
01	EFT	00013963	06/08/2023
01	EFT	00013964	06/08/2023
01	EFT	00013965	06/08/2023
		00013966	
01	EFT		06/08/2023
01	EFT	00013967	06/08/2023
01	EFT	00013968	06/08/2023
01	EFT	00013969	06/08/2023
01	EFT	00013970	06/08/2023
01	EFT	00013971	06/08/2023
01	EFT	00013972	06/08/2023
01	EFT	00013973	06/08/2023
01	EFT	00013974	06/08/2023
	EFT	00013975	06/08/2023
01			
01	EFT	00013976	06/08/2023
01	EFT	00013977	06/08/2023
01	EFT	00013978	06/08/2023
01	EFT	00013979	06/08/2023
01	EFT	00013980	06/08/2023
01	EFT	00013981	06/08/2023
01	EFT	00013982	06/08/2023
01	EFT	00013983	06/08/2023
01	EFT	00013984	06/08/2023
• ·			
01	EFT	00013985	06/08/2023
01	EFT	00013986	06/08/2023
01	EFT	00013987	06/08/2023
01	EFT	00013988	06/08/2023
01	EFT	00013989	06/08/2023
01	EFT	00013990	06/08/2023
01	EFT	00013991	06/08/2023
01	EFT	00013992	06/08/2023
01	EFT	00013993	06/08/2023
01	EFT	00013994	06/08/2023
01	EFT	00013995	06/08/2023
U 1		00010000	
01	EFT	00013996	06/08/2023
	EFT		
01	EFT EFT	00013997	06/08/2023
	EFT		
01 01	EFT EFT EFT	00013997 00013998	06/08/2023 06/08/2023
01 01 01	EFT EFT EFT EFT	00013997 00013998 00013999	06/08/2023 06/08/2023 06/08/2023
01 01	EFT EFT EFT	00013997 00013998	06/08/2023 06/08/2023

1,696.80	FINISHMASTER, INC
16,130.02	GILLIG LLC
895.01	GRAINGER
18.69	GROENEVELD LUBRICATION SOLUTIO
278.78	WESTERN FLUID COMPONENTS
347.49	LAKEVIEW LIGHT & POWER CO
	LISA MCVAY
	MALLORY SAFETY & SUPPLY LLC
	MCGUIRE BEARING CO
	MEDSTAR CABULANCE INC
	MOHAWK MFG & SUPPLY
	MUNCIE RECLAMATION & SUPPLY CO
	PACIFIC POWER PRODUCTS
	PACIFIC WELDING SUPPLY INC PARAMETRIX ENGINEERING
	STEVAN GORCESTER
	PROTERRA INC
	QUALITY PRESS
	R E AUTO ELECTRIC
	S & A SYSTEMS INC
	SEATTLE AUTOMOTIVE DIST.
	SOUND UNIFORM SOLUTIONS INC
2,054.41	SOUTH TACOMA GLASS
2,097.54	STANDARD PARTS CORP
2,654.71	STAPLES
1,661.00	SUMMIT LAW GROUP PLLC
706.19	TACOMA DODGE CHRYSLER JEEP
	TACOMA SCREW
-,	THE AFTERMARKET PARTS CO LLC
	UNIFIRST CORPORATION
	WAXIE SANITARY SUPPLY
	WESTERN PETERBILT
	WILLIAMS OIL FILTER
	ASSOCIATED PETROLEUM
	GREAT WEST RETIREMENT ICMA RETIREMENT
	NAVIA BENEFIT SOLUTIONS
	TACOMA EMPLOYEES RETIREMENT SY
	WA ST CHILD SUPPORT REGISTRY
	ALL STARZ STAFFING AND CONSULT
	AMAZON CAPITAL SERVICES INC
	CONTINENTAL BATTERY COMPANY
	BONNIE MITCHELL
20,212.50	CDW GOVERNMENT INC
27,571.65	CHEVRON PRODUCTS CO.
165.00	CHRIS HULL
	CLARA THOMAS
	CLEVER DEVICES
	COMMERCIAL BRAKE & CLUTCH
	CUMMINS INC
	CYBERSOURCE CORP.
	D2 CREATIVE LLC
,	DELL USA LP DOCC HOWARD
	DYNAMIC LANGUAGE
	ERIK JASZEWSKI
	FERGUSON
	FINISHMASTER, INC
	GENFARE
	GILLIG LLC
5,750.00	GORDON THOMAS HONEYWELL
	GRAINGER
1,535.94	HOGAN MANUFACTURING
	HUITT-ZOLLARS INC.
	K & L GATES
	LAKEWOOD CHAMBER OF COMMERCE
	LYNNE CUNNINGHAM
	MALLORY SAFETY & SUPPLY LLC
	MOHAWK MFG & SUPPLY
	MUNCIE RECLAMATION & SUPPLY CO NAVIA BENEFIT SOLUTIONS
	OPEN SQUARE
	PACIFIC POWER PRODUCTS
	PACIFIC WELDING SUPPLY INC
	QUADIENT FINANCE USA INC
	R E AUTO ELECTRIC
	RICON CORPORATION
	RIGHT! SYSTEMS INC
	ROBBLEES TOTAL SECURITY INC
	ROBIN CLAWSON
	SCHETKY NORTHWEST SALES INC
209,441.17	SHI INTERNATIONAL CORP
	SOUND TRANSIT
	STANDARD PARTS CORP
2,640.72	STAPLES

Page 4	0 of 83
--------	---------

01	EFT	00014001	06/08/2023
01	EFT	00014002	06/08/2023
01	EFT	00014003	06/08/2023
01	EFT	00014004	06/08/2023
01	EFT	00014005	06/08/2023
01	EFT	00014006	06/08/2023
01	EFT	00014007	06/08/2023
01	EFT	00014008	06/08/2023
01	EFT	00014009	06/08/2023
01	EFT	00014010	06/08/2023
01	EFT	00014011	06/08/2023
01	EFT	00014012	06/08/2023
01	EFT	00014013	06/08/2023
01	EFT	00014014	06/08/2023
01	EFT	00014015	06/15/2023
01	EFT	00014016	06/15/2023
01	EFT	00014017	06/15/2023
01	EFT	00014018	06/15/2023
01	EFT	00014019	06/15/2023
01	EFT	00014020	06/15/2023
01	EFT	00014021	06/15/2023
01	EFT	00014022	06/15/2023
01	EFT	00014023	06/15/2023
01	EFT	00014024	06/15/2023
01	EFT	00014025	06/15/2023
01	EFT	00014026	06/15/2023
01	EFT	00014027	06/15/2023
01	EFT	00014028	06/15/2023
01	EFT	00014029	06/15/2023
01	EFT	00014030	06/15/2023
01	EFT	00014031	06/15/2023
01	EFT	00014032	06/15/2023
01	EFT	00014033	06/15/2023
01	EFT	00014034	06/15/2023
01	EFT	00014035	06/15/2023
01	EFT	00014036	06/15/2023
01	EFT	00014037	06/15/2023
01	EFT	00014038	06/15/2023
01	EFT	00014039	06/15/2023
01	EFT	00014040	06/15/2023
01	EFT	00014041	06/15/2023
01	EFT	00014042	06/15/2023
01	EFT	00014043	06/15/2023
01	EFT	00014044	06/15/2023
01	EFT	00014045	06/15/2023
01	EFT	00014046	06/15/2023
01	EFT	00014047	06/15/2023
01	EFT	00014048	06/15/2023
01	EFT	00014049	06/15/2023
01	EFT	00014050	06/15/2023
01	EFT	00014051	06/15/2023
01	EFT	00014052	06/15/2023
01	EFT	00014053	06/15/2023
01	EFT	00014054	06/15/2023
01	EFT	00014055	06/15/2023
01	EFT	00014056	06/15/2023
01	EFT	00014057	06/15/2023
01	EFT	00014058	06/15/2023
01	EFT	00014059	06/15/2023
01	EFT	00014060	06/15/2023
01	EFT	00014061	06/15/2023
01	EFT	00014062	06/15/2023
01	EFT	00014063	06/15/2023
01	EFT	00014064	06/15/2023
01			
	EFT	00014065	06/15/2023
01	EFT	00014066	06/15/2023
01	EFT	00014067	06/15/2023
01	EFT	00014068	06/15/2023
01	EFT	00014069	06/15/2023
01	EFT	00014070	06/15/2023
01	EFT	00014071	06/15/2023
01			
• ·	EFT	00014072	06/15/2023
01	EFT	00014073	06/15/2023
01	EFT	00014074	06/15/2023
01	EFT	00014075	06/15/2023
01	EFT	00014076	06/15/2023
01	EFT	00014077	06/15/2023
01	EFT	00014078	06/15/2023
01		00014079	06/15/2023
	EFT		
01	EFT	00014080	06/15/2023
01	EFT	00014081	06/15/2023
01	EFT	00014082	06/15/2023
01	EFT	00014083	06/22/2023
01	EFT	00014084	06/22/2023
01	EFT	00014085	06/22/2023
01	EFT	00014086	06/22/2023
U 1		5551-000	JUILLILULU

	SUMMIT LAW GROUP PLLC TACOMA DODGE CHRYSLER JEEP
- /	TACOMA SCREW
	THE AFTERMARKET PARTS CO LLC
	TINA LEE (Employee) TINA VASLET
223,670.01	TRAPEZE SOFTWARE GROUP
	UNIFIRST CORPORATION
	REDDAWAY WAXIE SANITARY SUPPLY
3,274.08	WESTERN PETERBILT
. ,	ASSOCIATED PETROLEUM WSTA
	ALLSTREAM
,	US BANK CORPORATE PAYMENT SYST
,	ABSHER CONSTRUCTION COMPANY ACI CUSTODIAL INC
	AMAZON CAPITAL SERVICES INC
	ARTICULATE GLOBAL INC
	CONTINENTAL BATTERY COMPANY BRANDY TUGGLE
13,678.73	BRAVO ENVIRONMENTAL NW INC
	BRIOTIX CENTRAL PUGET SOUND REGIONAL T
	CHEVRON PRODUCTS CO.
	CINTAS FIRE PROTECTION
	COGENT COMMUNICATIONS INC CONSTRUCT, INC.
	CUMMINS INC
,	DRUG FREE BUSINESS
	EASTER SEALS WASHINGTON EMC RESEARCH INC
129.71	FINISHMASTER, INC
	FIRST TRANSIT FLUKE NETWORKS
	GALLS LLC
	GENFARE
	GILLIG LLC GRAINGER
600.19	H-E PARTS
	HELIOX TECHNOLOGY NORTH AMERIC
	HUITT-ZOLLARS INC. JERON BROWN (EMPLOYEE)
	JOHNSON CONTROLS
	WESTERN FLUID COMPONENTS LAKEVIEW LIGHT & POWER CO
12.69	LARSCO INC
605.00 127,955.98	LARSEN SIGN COMPANY
,	MALLORY SAFETY & SUPPLY LLC
	MOHAWK MFG & SUPPLY
	NEOPART TRANSIT LLC PACIFIC POWER PRODUCTS
495.00	PACIFICA LAW GROUP
	PARAMETRIX ENGINEERING THERMO KING NW INC
	PRINT NW
	R E AUTO ELECTRIC
	RED WING SHOE STORE ROBBLEES TOTAL SECURITY INC
608.46	SAMBA HOLDINGS INC
	SELENA NGO SHI INTERNATIONAL CORP
	SIEMENS INDUSTRY INC
	SIYONG KIM
,	SOUND TRANSIT SOUND UNIFORM SOLUTIONS INC
	STERICYCLE
	TACOMA SCREW THE AFTERMARKET PARTS CO LLC
	WA ST AUDITOR
3,811.96	WESTERN PETERBILT
	WHELEN ENGINEERING CO INC ASSOCIATED PETROLEUM
	WSP USA, INC.
	AWC EMPLOYEE BENEFIT TRUST GREAT WEST RETIREMENT
204,222.19	ICMA RETIREMENT
	NAVIA BENEFIT SOLUTIONS TACOMA EMPLOYEES RETIREMENT SY
4,912.90	WA ST CHILD SUPPORT REGISTRY
	A & E IMAGING ALL STARZ STAFFING AND CONSULT
	AMAZON CAPITAL SERVICES INC
11,010.27	ATWORK! COMMERCIAL ENTERPRISES

01	EFT	00014087	06/22/2023
01	EFT	00014088	06/22/2023
01	EFT	00014089	06/22/2023
01	EFT	00014090	06/22/2023
01	EFT	00014091	06/22/2023
01	EFT	00014092	06/22/2023
01	EFT	00014093	06/22/2023
01	EFT	00014094	06/22/2023
• ·			
01	EFT	00014095	06/22/2023
01	EFT	00014096	06/22/2023
01	EFT	00014097	06/22/2023
01	EFT	00014098	06/22/2023
01	EFT	00014099	06/22/2023
01	EFT	00014100	06/22/2023
01	EFT	00014101	06/22/2023
01	EFT	00014102	06/22/2023
01	EFT	00014103	06/22/2023
01	EFT	00014104	06/22/2023
01	EFT	00014105	06/22/2023
01	EFT	00014106	06/22/2023
01	EFT	00014107	06/22/2023
01	EFT	00014108	06/22/2023
01	EFT	00014109	06/22/2023
01	EFT	00014110	06/22/2023
01	EFT	00014111	06/22/2023
01	EFT	00014112	06/22/2023
01	EFT	00014113	06/22/2023
01	EFT	00014114	06/22/2023
01	EFT	00014115	06/22/2023
01	EFT	00014116	06/22/2023
01	EFT	00014117	06/22/2023
01	EFT	00014118	06/22/2023
			06/22/2023
01	EFT	00014119	
01	EFT	00014120	06/22/2023
01	EFT	00014121	06/22/2023
01	EFT	00014122	06/22/2023
01	EFT	00014123	06/22/2023
01	EFT	00014124	06/22/2023
	EFT	00014125	06/22/2023
01			
01	EFT	00014126	06/22/2023
01	EFT	00014127	06/22/2023
	EFT		
01		00014128	06/22/2023
01	EFT	00014129	06/22/2023
01	EFT	00014130	06/22/2023
		00014131	06/22/2023
01	EFT		
01	EFT	00014132	06/22/2023
01	EFT	00014133	06/22/2023
01	EFT	00014134	06/22/2023
01	EFT	00014135	06/22/2023
01	EFT	00014136	06/22/2023
01	EFT	00014137	06/22/2023
01	EFT	00014138	06/22/2023
01	EFT	00014139	06/22/2023
01	EFT	00014140	06/23/2023
01	EFT	00014141	06/29/2023
01	EFT	00014142	06/29/2023
01	EFT	00014143	06/29/2023
01	EFT	00014144	06/29/2023
01	EFT	00014145	06/29/2023
01	EFT	00014146	06/29/2023
01	EFT	00014147	06/29/2023
01	EFT	00014148	06/29/2023
01	EFT	00014149	06/29/2023
01	EFT	00014150	06/29/2023
01	EFT	00014151	06/29/2023
01	EFT	00014152	06/29/2023
01	EFT	00014153	06/29/2023
01	EFT	00014154	06/29/2023
01	EFT	00014155	06/29/2023
01	EFT	00014156	06/29/2023
01	EFT	00014157	06/29/2023
01	EFT	00014158	06/29/2023
01	EFT	00014159	06/29/2023
	EFT	00014160	06/29/2023
01			
01	EFT	00014161	06/29/2023
01	EFT	00014162	06/29/2023
01	EFT	00014163	06/29/2023
01	EFT	00014164	06/29/2023
01	EFT	00014165	06/29/2023
01	EFT	00014166	06/29/2023
01	EFT	00014167	06/29/2023
01	EFT	00014168	06/29/2023
01	EFT	00014169	06/29/2023
01	EFT	00014170	06/29/2023
01	EFT	00014171	06/29/2023
01	EFT	00014172	06/29/2023
~ 1		30017172	-012012020

2,345.92	CONTINENTAL BATTERY COMPANY
22,276.73	BRIDGESTONE AMERICA
239,421.00	BUD CLARY CHEVROLET
649.50	COMMERCIAL BRAKE & CLUTCH
19,744.85	CUMMINS INC
70,966.92	DELL USA LP
815.50	TRUCKPRO HOLDING CORPORTATION
1,166.71	DYNAMIC LANGUAGE
1,331.33	FINISHMASTER, INC
1,261.93	FIVE9 INC
17,056.98	GILLIG LLC
978.36	GRAINGER
7,105.29	INTERCLEAN EQUIPMENT LLC
1,270.00	JAJ ENTERPRISES, LLC
	JENCO DEVELOPMENT
2,901.84	K & L GATES
93.81	WESTERN FLUID COMPONENTS
187.96	KLEEN BLAST
1,018.59	LARSCO INC
70.40	MALLORY SAFETY & SUPPLY LLC
	MCGUIRE BEARING CO
38,542.38	MEDSTAR CABULANCE INC
892.60	MOHAWK MFG & SUPPLY
121.47	MOOD MEDIA
1,957.31	MUNCIE RECLAMATION & SUPPLY CO
6,091.15	NELSON\NYGAARD CONSULT
258.77	NEOPART TRANSIT LLC
	OUTFITTER SATELLITE INC
,	PACIFIC POWER PRODUCTS
211.14	PATRICK MILNER
632.29	PRINT NW
	PROTERRA INC
	QUALITY PRESS
	R E AUTO ELECTRIC
	SARAH STREIFFERT
	SCHETKY NORTHWEST SALES INC
	SEATTLE AUTOMOTIVE DIST.
	SOUND UNIFORM SOLUTIONS INC
	SOUTH TACOMA GLASS
	STANDARD PARTS CORP
	STAPLES
	SUMMIT LAW GROUP PLLC
	TACOMA COMMUNITY COLLEGE
	TACOMA DODGE CHRYSLER JEEP
	TACOMA SCREW
	THE AFTERMARKET PARTS CO LLC
3,244.20	UNIFIRST CORPORATION
3,244.20 110,557.95	UNIFIRST CORPORATION UNITED ENERGY TRADING LLC
3,244.20 110,557.95 558.25	UNIFIRST CORPORATION UNITED ENERGY TRADING LLC REDDAWAY
3,244.20 110,557.95 558.25 1,800.16	UNIFIRST CORPORATION UNITED ENERGY TRADING LLC REDDAWAY VIX TECHNOLOGY USA INC
3,244.20 110,557.95 558.25 1,800.16 22,394.87	UNIFIRST CORPORATION UNITED ENERGY TRADING LLC REDDAWAY VIX TECHNOLOGY USA INC WESTERN PETERBILT
3,244.20 110,557.95 558.25 1,800.16 22,394.87 18.70	UNIFIRST CORPORATION UNIFED ENERGY TRADING LLC REDDAWAY VIX TECHNOLOGY USA INC WESTERN PETERBILT WILLIAMS OIL FILTER
3,244.20 110,557.95 558.25 1,800.16 22,394.87 18.70 51,425.41	UNIFIRST CORPORATION UNITED ENERGY TRADING LLC REDDAWAY VIX TECHNOLOGY USA INC WESTERN PETERBILT WILLIAMS OIL FILTER ASSOCIATED PETROLEUM
3,244.20 110,557.95 558.25 1,800.16 22,394.87 18.70 51,425.41 8,859.86	UNIFIRST CORPORATION UNITED ENERGY TRADING LLC REDDAWAY VIX TECHNOLOGY USA INC WESTERN PETERBILT WILLIAMS OIL FILTER ASSOCIATED PETROLEUM WA ST DEPT OF REVENUE
3,244.20 110,557.95 558.25 1,800.16 22,394.87 18.70 51,425.41 8,859.86 500,943.31	UNIFIRST CORPORATION UNITED ENERGY TRADING LLC REDDAWAY VIX TECHNOLOGY USA INC WESTERN PETERBILT WILLIAMS OIL FILTER ASSOCIATED PETROLEUM WA ST DEPT OF REVENUE ABSHER CONSTRUCTION COMPANY
3,244.20 110,557.95 558.25 1,800.16 22,394.87 18.70 51,425.41 8,859.86 500,943.31 210.17	UNIFIRST CORPORATION UNIFED ENERGY TRADING LLC REDDAWAY VIX TECHNOLOGY USA INC WESTERN PETERBILT WILLIAMS OIL FILTER ASSOCIATED PETROLEUM WA ST DEPT OF REVENUE ABSHER CONSTRUCTION COMPANY AIRGAS-NOR PAC INC
3,244.20 110,557.95 558.25 1,800.16 22,394.87 18 .70 51,425.41 8,859.86 500,943.31 210.17 452.58	UNIFIRST CORPORATION UNIFIRST CORPORATION UNITED ENERGY TRADING LLC REDDAWAY VIX TECHNOLOGY USA INC WESTERN PETERBILT WILLIAMS OIL FILTER ASSOCIATED PETROLEUM WA ST DEPT OF REVENUE ABSHER CONSTRUCTION COMPANY AIRGAS-NOR PAC INC ALEXANDRA MATHER
3,244.20 110,557,95 558.25 1,800.16 22,394.87 18.70 51,425.41 8,859.86 500,943.31 210.17 452.58 5,893.56	UNIFIRST CORPORATION UNIFIRST CORPORATION UNITED ENERGY TRADING LLC REDDAWAY VIX TECHNOLOGY USA INC WESTERN PETERBILT WILLIAMS OIL FILTER ASSOCIATED PETROLEUM WA ST DEPT OF REVENUE ABSHER CONSTRUCTION COMPANY AIRGAS-NOR PAC INC ALEXANDRA MATHER ALL STARZ STAFFING AND CONSULT
3,244.20 110,557,95 558.25 1,800.16 22,394.87 18.70 51,425.41 8,859.86 500,943.31 210.17 452.58 5,893.56 3,055.54	UNIFIRST CORPORATION UNITED ENERGY TRADING LLC REDDAWAY VIX TECHNOLOGY USA INC WESTERN PETERBILT WILLIAMS OIL FILTER ASSOCIATED PETROLEUM WA ST DEPT OF REVENUE ABSHER CONSTRUCTION COMPANY AIRGAS-NOR PAC INC ALEXANDRA MATHER ALL STARZ STAFFING AND CONSULT AMAZON CAPITAL SERVICES INC
3,244.20 110,557.95 558.25 1,800.16 22,394.87 18 .70 51,425.41 210,17 452.58 5,893.56 58,935.54 415.50	UNIFIRST CORPORATION UNIFIRST CORPORATION UNITED ENERGY TRADING LLC REDDAWAY VIX TECHNOLOGY USA INC WESTERN PETERBILT WILLIAMS OIL FILTER ASSOCIATED PETROLEUM WA ST DEPT OF REVENUE ABSHER CONSTRUCTION COMPANY AIRGAS-NOR PAC INC ALEXANDRA MATHER ALL STARZ STAFFING AND CONSULT AMAZON CAPITAL SERVICES INC AMY CLEVELAND
3,244.20 110,557.95 558.25 1,800.16 22,394.87 51,425.41 8,859.86 500,943.31 210.17 452.58 5,893.56 3,055.54 4,15.50 4,338.40	UNIFIRST CORPORATION UNIFIRST CORPORATION UNITED ENERGY TRADING LLC REDDAWAY VIX TECHNOLOGY USA INC WESTERN PETERBILT WILLIAMS OIL FILTER ASSOCIATED PETROLEUM WA ST DEPT OF REVENUE ABSHER CONSTRUCTION COMPANY AIRGAS-NOR PAC INC ALEXANDRA MATHER ALL STARZ STAFFING AND CONSULT AMAZON CAPITAL SERVICES INC AMY CLEVELAND CONTINENTAL BATTERY COMPANY
3,244.20 110,557,95 558.25 1,800.16 22,394.87 18.70 51,425.41 8,859.86 500,943.31 210.17 452.58 5,893.56 3,055.54 415.50 4,338.40 6,402.97	UNIFIRST CORPORATION UNIFIRST CORPORATION UNIFOR ENERGY TRADING LLC REDDAWAY VIX TECHNOLOGY USA INC WESTERN PETERBILT WILLIAMS OIL FILTER ASSOCIATED PETROLEUM WA ST DEPT OF REVENUE ABSHER CONSTRUCTION COMPANY AIRGAS-NOR PAC INC ALEXANDRA MATHER ALL STARZ STAFFING AND CONSULT AMAZON CAPITAL SERVICES INC AMY CLEVELAND CONTINENTAL BATTERY COMPANY BRAVO ENVIRONMENTAL NW INC
3,244.20 110,557.95 558.25 1,800.16 22,394.87 18.70 51,425.41 8,859.86 500,943.31 210.17 452.58 5,893.56 3,055.54 4,15.50 4,338.40 6,402.97 41,903.90	UNIFIRST CORPORATION UNIFIRST CORPORATION UNITED ENERGY TRADING LLC REDDAWAY VIX TECHNOLOGY USA INC WESTERN PETERBILT WILLIAMS OIL FILTER ASSOCIATED PETROLEUM WA ST DEPT OF REVENUE ABSHER CONSTRUCTION COMPANY AIRGAS-NOR PAC INC ALEXANDRA MATHER ALL STARZ STAFFING AND CONSULT AMAZON CAPITAL SERVICES INC AMY CLEVELAND CONTINENTAL BATTERY COMPANY
3,244.20 110,557.95 558.25 1,800.16 22,394.87 18.70 51,425.41 8,859.86 500,943.31 210.17 452.58 5,893.56 3,005.54 415.50 4,338.40 6,402.97 41,903.90 36.00	UNIFIRST CORPORATION UNIFIRST CORPORATION UNITED ENERGY TRADING LLC REDDAWAY VIX TECHNOLOGY USA INC WESTERN PETERBILT WILLIAMS OIL FILTER ASSOCIATED PETROLEUM WA ST DEPT OF REVENUE ABSHER CONSTRUCTION COMPANY AIRGAS-NOR PAC INC ALEXANDRA MATHER ALL STARZ STAFFING AND CONSULT AMAZON CAPITAL SERVICES INC AMAY CLEVELAND CONTINENTAL BATTERY COMPANY BRAVO ENVIRONMENTAL NW INC BRIDGESTONE AMERICA BRITTANY CARBULLIDO
3,244.20 110,557,95 558.25 1,800.16 22,394.87 18 .70 51,425.41 8,859.86 500,943.31 210.17 452.58 5,893.56 3,055.54 4,15.50 4,338.40 6,402.97 41,903.90 36.00 1,224.74	UNIFIRST CORPORATION UNIFIRST CORPORATION UNITED ENERGY TRADING LLC REDDAWAY VIX TECHNOLOGY USA INC WESTERN PETERBILT WILLIAMS OIL FILTER ASSOCIATED PETROLEUM WA ST DEPT OF REVENUE ABSHER CONSTRUCTION COMPANY AIRGAS-NOR PAC INC ALEXANDRA MATHER ALL STARZ STAFFING AND CONSULT AMAZON CAPITAL SERVICES INC AMY CLEVELAND CONTINENTAL BATTERY COMPANY BRAVO ENVIRONMENTAL NW INC BRIDGESTONE AMERICA BRITTANY CARBULLIDO CDW GOVERNMENT INC
3,244.20 110,557,95 558.25 1,800.16 22,394.87 18 .70 51,425.41 8,859.86 500,943.31 210.17 452.58 5,893.56 3,055.54 4,15.50 4,338.40 6,402.97 41,903.90 36.00 1,224.74 46,825.50	UNIFIRST CORPORATION UNIFIRST CORPORATION UNITED ENERGY TRADING LLC REDDAWAY VIX TECHNOLOGY USA INC WESTERN PETERBILT WILLIAMS OIL FILTER ASSOCIATED PETROLEUM WA ST DEPT OF REVENUE ABSHER CONSTRUCTION COMPANY AIRGAS-NOR PAC INC ALEXANDRA MATHER ALL STARZ STAFFING AND CONSULT AMAZON CAPITAL SERVICES INC AMAY CLEVELAND CONTINENTAL BATTERY COMPANY BRAVO ENVIRONMENTAL NW INC BRIDGESTONE AMERICA BRITTANY CARBULLIDO
3,244.20 110,557,95 558.25 1,800.16 22,394.87 18.70 51,425.41 8,859.86 500,943.31 210.17 452.58 5,893.56 3,055.54 415.50 4,338.40 6,402.97 41,903.90 36.00 1,224.74 46,825.50 348.24	UNIFIRST CORPORATION UNIFIRST CORPORATION UNIFICE ENERGY TRADING LLC REDDAWAY VIX TECHNOLOGY USA INC WESTERN PETERBILT WILLIAMS OIL FILTER ASSOCIATED PETROLEUM WA ST DEPT OF REVENUE ABSHER CONSTRUCTION COMPANY AIRGAS-NOR PAC INC ALEXANDRA MATHER ALL STARZ STAFFING AND CONSULT AMAZON CAPITAL SERVICES INC AMY CLEVELAND CONTINENTAL BATTERY COMPANY BRAVO ENVIRONMENTAL NW INC BRIDGESTONE AMERICA BRITTANY CARBULLIDO CDW GOVERNMENT INC CENTRAL PUGET SOUND REGIONAL T
3,244.20 110,557,95 558.25 1,800.16 22,394.87 18.70 51,425.41 8,859.86 500,943.31 210.17 452.58 5,893.56 3,055.54 415.50 4,338.40 6,402.97 41,903.90 36.00 1,224.74 46,825.50 348.24 562.95	UNIFIRST CORPORATION UNIFIRST CORPORATION UNIFICE ENERGY TRADING LLC REDDAWAY VIX TECHNOLOGY USA INC WESTERN PETERBILT WILLIAMS OIL FILTER ASSOCIATED PETROLEUM WA ST DEPT OF REVENUE ABSHER CONSTRUCTION COMPANY AIRGAS-NOR PAC INC ALEXANDRA MATHER ALL STARZ STAFFING AND CONSULT AMAZON CAPITAL SERVICES INC AMY CLEVELAND CONTINENTAL BATTERY COMPANY BRAVO ENVIRONMENTAL NW INC BRIDGESTONE AMERICA BRITANY CARBULLIDO CDW GOVERNMENT INC CENTRAL PUGET SOUND REGIONAL T CHRISTOPHER PETERS
3,244.20 110,557.95 558.25 1,800.16 22,394.87 18.70 51,425.41 210.17 452.58 5,893.56 500,943.31 210.17 452.58 5,893.56 4,338.40 6,402.97 41,903.90 36.00 1,224.74 46,825.50 348.24 562.95 56.00	UNIFIRST CORPORATION UNIFIC ENERGY TRADING LLC REDDAWAY VIX TECHNOLOGY USA INC WESTERN PETERBILT WILLIAMS OIL FILTER ASSOCIATED PETROLEUM WA ST DEPT OF REVENUE ABSHER CONSTRUCTION COMPANY AIRGAS-NOR PAC INC ALE XANDRA MATHER ALL STARZ STAFFING AND CONSULT AMAZON CAPITAL SERVICES INC AMY CLEVELAND CONTINENTAL BATTERY COMPANY BRAVO ENVIRONMENTAL NW INC BRIDGESTONE AMERICA BRITTANY CARBULLIDO CDW GOVERNMENT INC CENTRAL PUGET SOUND REGIONAL T CHRISTOPHER PETERS CINTAS FIRE PROTECTION
3,244.20 110,557,95 558.25 1,800.16 22,394.87 18 .70 51,425.41 8,859.86 500,943.31 210.17 452.58 5,893.56 3,055.54 4,15.50 4,338.40 6,402.97 41,903.90 36.00 1,224.74 46,825.50 348.24 562.95 56.00 24,350.59	UNIFIRST CORPORATION UNIFIRST CORPORATION UNITED ENERGY TRADING LLC REDDAWAY VIX TECHNOLOGY USA INC WESTERN PETERBILT WILLIAMS OIL FILTER ASSOCIATED PETROLEUM WA ST DEPT OF REVENUE ABSHER CONSTRUCTION COMPANY AIRGAS-NOR PAC INC ALEXANDRA MATHER ALL STARZ STAFFING AND CONSULT AMAZON CAPITAL SERVICES INC AMY CLEVELAND CONTINENTAL BATTERY COMPANY BRAVO ENVIRONMENTAL NW INC BRIDGESTONE AMERICA BRITTANY CARBULLIDO CDW GOVERNMENT INC CENTRAL PUGET SOUND REGIONAL T CHRISTOPHER PETERS CINTAS FIRE PROTECTION CONNOR PRUITT
3,244.20 110,557,95 558.25 1,800.16 22,394.87 18 .70 51,425.41 8,859.86 500,943.31 210.17 452.58 5,893.56 3,055.54 4,415.50 4,338.40 6,402.97 41,903.90 36.00 1,224.74 46,825.50 348.24 56.00 24,350.59 52.01	UNIFIRST CORPORATION UNIFIRST CORPORATION UNITED ENERGY TRADING LLC REDDAWAY VIX TECHNOLOGY USA INC WESTERN PETERBILT WILLIAMS OIL FILTER ASSOCIATED PETROLEUM WA ST DEPT OF REVENUE ABSHER CONSTRUCTION COMPANY AIRGAS-NOR PAC INC ALEXANDRA MATHER ALL STARZ STAFFING AND CONSULT AMAZON CAPITAL SERVICES INC AMY CLEVELAND CONTINENTAL BATTERY COMPANY BRAVO ENVIRONMENTAL NW INC BRIDGESTONE AMERICA BRITTANY CARBULLIDO CDW GOVERNMENT INC CENTRAL PUGET SOUND REGIONAL T CHRISTOPHER PETERS CINTAS FIRE PROTECTION CONNOR PRUITT CUMMINS INC
3,244.20 110,557,95 558.25 1,800.16 22,394.87 18.701 51,425.41 8,859.86 500,943.31 210.17 452.58 5,893.56 3,055.54 415.50 4,338.40 6,402.97 41,903.90 36.00 1,224.74 46,825.50 348.24 562.95 56.00 24,350.59 52.01 6,165.39	UNIFIRST CORPORATION UNIFIRST CORPORATION UNIFIC ENERGY TRADING LLC REDDAWAY VIX TECHNOLOGY USA INC WESTERN PETERBILT WILLIAMS OIL FILTER ASSOCIATED PETROLEUM WA ST DEPT OF REVENUE ABSHER CONSTRUCTION COMPANY AIRGAS-NOR PAC INC ALEXANDRA MATHER ALL STARZ STAFFING AND CONSULT AMAZON CAPITAL SERVICES INC AMY CLEVELAND CONTINENTAL BATTERY COMPANY BRAVO ENVIRONMENTAL NW INC BRIDGESTONE AMERICA BRITTANY CARBULLIDO CDW GOVERNMENT INC CENTRAL PUGET SOUND REGIONAL T CHRISTOPHER PETERS CINTAS FIRE PROTECTION CONNOR PRUITT CUMMINS INC DANIEL ROBERTSON (EMPLOYEE)
3,244.20 110,557.95 558.25 1,800.16 22,394.87 18.70 51,425.41 210.17 452.58 5,893.56 3,055.54 415.50 4,338.40 6,402.97 41,903.90 36.00 1,224.74 46,825.50 348.24 562.95 56.00 24,350.59 52.01 6,165.39 5,660.37	UNIFIRST CORPORATION UNIFED ENERGY TRADING LLC REDDAWAY VIX TECHNOLOGY USA INC WESTERN PETERBILT WILLIAMS OIL FILTER ASSOCIATED PETROLEUM WA ST DEPT OF REVENUE ABSHER CONSTRUCTION COMPANY AIRGAS-NOR PAC INC ALEXANDRA MATHER ALL STARZ STAFFING AND CONSULT AMAZON CAPITAL SERVICES INC AMY CLEVELAND CONTINENTAL BATTERY COMPANY BRAVO ENVIRONMENTAL NW INC BRIDGESTONE AMERICA BRITTANY CARBULLIDO CDW GOVERNMENT INC CENTRAL PUGET SOUND REGIONAL T CHRISTOPHER PETERS CINTAS FIRE PROTECTION CONNOR PRUITT CUMMINS INC DANIEL ROBERTSON (EMPLOYEE) DELL USA LP
3,244.20 110,557.95 558.25 1,800.16 22,394.87 18 .70 51,425.41 210.17 452.58 5,893.56 3,055.54 4,15.50 4,338.40 6,402.97 41,903.90 1,224.74 46,825.50 348.24 562.95 56.00 24,350.59 52.01 6,165.39 5,660.37 7,785.00	UNIFIRST CORPORATION UNIFIRST CORPORATION UNITED ENERGY TRADING LLC REDDAWAY VIX TECHNOLOGY USA INC WESTERN PETERBILT WILLIAMS OIL FILTER ASSOCIATED PETROLEUM WA ST DEPT OF REVENUE ABSHER CONSTRUCTION COMPANY AIRGAS-NOR PAC INC ALEXANDRA MATHER ALL STARZ STAFFING AND CONSULT AMAZON CAPITAL SERVICES INC AMY CLEVELAND CONTINENTAL BATTERY COMPANY BRAVO ENVIRONMENTAL NW INC BRIDGESTONE AMERICA BRITTANY CARBULLIDO CDW GOVERNMENT INC CENTRAL PUGET SOUND REGIONAL T CHRISTOPHER PETERS CINTAS FIRE PROTECTION CONNOR PRUITT CUMMINS INC DANIEL ROBERTSON (EMPLOYEE) DELL USA LP DIAMOND PARKING SERVICES LLC
3,244.20 110,557,95 558.25 1,800.16 22,394.87 18 .70 51,425.41 8,859.86 500,943.31 210.17 452.58 5,893.56 3,055.54 4,415.50 4,338.40 6,402.97 41,903.90 1,224.74 46,825.50 348.24 562.95 56.00 24,350.59 52.01 6,165.39 5,660.37 7,785.00 771,612.57	UNIFIRST CORPORATION UNIFIRST CORPORATION UNITED ENERGY TRADING LLC REDDAWAY VIX TECHNOLOGY USA INC WESTERN PETERBILT WILLIAMS OIL FILTER ASSOCIATED PETROLEUM WA ST DEPT OF REVENUE ABSHER CONSTRUCTION COMPANY AIRGAS-NOR PAC INC ALEXANDRA MATHER ALL STARZ STAFFING AND CONSULT AMAZON CAPITAL SERVICES INC AMAYO LEVELAND CONTINENTAL BATTERY COMPANY BRAVO ENVIRONMENTAL NW INC BRIDGESTONE AMERICA BRITTANY CARBULLIDO CDW GOVERNMENT INC CENTRAL PUGET SOUND REGIONAL T CHRISTOPHER PETERS CINTAS FIRE PROTECTION CONNOR PRUITT CUMMINS INC DANIEL ROBERTSON (EMPLOYEE) DELL USA LP DIAMOND PARKING SERVICES LLC FENCE SPECIALISTS INC
3,244.20 110,557,95 558.25 1,800.16 22,394.87 18.70 51,425.41 210.17 452.58 5,893.56 3,055.54 415.50 4,338.40 6,402.97 41,903.90 36.00 1,224.74 46,825.50 348.24 562.95 56.00 24,350.59 52.01 6,165.39 5,660.37 7,785.00 771,612.57 56,605.90 334.86	UNIFIRST CORPORATION UNIFICS CORPORATION UNITED ENERGY TRADING LLC REDDAWAY VIX TECHNOLOGY USA INC WESTERN PETERBILT WILLIAMS OIL FILTER ASSOCIATED PETROLEUM WA ST DEPT OF REVENUE ABSHER CONSTRUCTION COMPANY AIRGAS-NOR PAC INC ALEXANDRA MATHER ALL STARZ STAFFING AND CONSULT AMAZON CAPITAL SERVICES INC AMY CLEVELAND CONTINENTAL BATTERY COMPANY BRAVO ENVIRONMENTAL NW INC BRIDGESTONE AMERICA BRITTANY CARBULLIDO CDW GOVERNMENT INC CENTRAL PUGET SOUND REGIONAL T CHRISTOPHER PETERS CINTAS FIRE PROTECTION CONNOR PRUITT CUMMINS INC DANIEL ROBERTSON (EMPLOYEE) DELL USA LP DIAMOND PARKING SERVICES LLC FENCE SPECIALISTS INC FIRST TRANSIT GILLIG LLC GRAINGER
3,244.20 110,557,95 558.25 1,800.16 22,394.87 18 .70 51,425.41 210.17 452.58 5,893.56 3,055.54 415.50 4,338.40 6,402.97 41,903.90 3,600 1,224.74 46,825.50 348.24 46,825.50 348.24 46,825.50 348.24 56,003 77,785.00 771,612.57 56,605.90 334.86 1,026.11	UNIFIRST CORPORATION UNIFIRST CORPORATION UNITED ENERGY TRADING LLC REDDAWAY VIX TECHNOLOGY USA INC WESTERN PETERBILT WILLIAMS OIL FILTER ASSOCIATED PETROLEUM WA ST DEPT OF REVENUE ABSHER CONSTRUCTION COMPANY AIRGAS-NOR PAC INC ALEXANDRA MATHER ALL STARZ STAFFING AND CONSULT AMAZON CAPITAL SERVICES INC AMY CLEVELAND CONTINENTAL BATTERY COMPANY BRAVO ENVIRONMENTAL NW INC BRIDGESTONE AMERICA BRITTANY CARBULLIDO CDW GOVERNMENT INC CENTRAL PUGET SOUND REGIONAL T CHRISTOPHER PETERS CINTAS FIRE PROTECTION CONNOR PRUITT CUMMINS INC DANIEL ROBERTSON (EMPLOYEE) DELL USA LP DIAMOND PARKING SERVICES LLC FENCE SPECIALISTS INC FIRST TRANSIT GILLIG LLC GRAINGER WESTERN FLUID COMPONENTS
3,244.20 110,557,95 558.25 1,800.16 22,394.87 18 .70 51,425.41 210.17 452.58 5,893.56 3,055.54 415.50 4,338.40 6,402.97 41,903.90 3,600 1,224.74 46,825.50 348.24 46,825.50 348.24 46,825.50 348.24 56,003 77,785.00 771,612.57 56,605.90 334.86 1,026.11	UNIFIRST CORPORATION UNIFICS CORPORATION UNITED ENERGY TRADING LLC REDDAWAY VIX TECHNOLOGY USA INC WESTERN PETERBILT WILLIAMS OIL FILTER ASSOCIATED PETROLEUM WA ST DEPT OF REVENUE ABSHER CONSTRUCTION COMPANY AIRGAS-NOR PAC INC ALEXANDRA MATHER ALL STARZ STAFFING AND CONSULT AMAZON CAPITAL SERVICES INC AMY CLEVELAND CONTINENTAL BATTERY COMPANY BRAVO ENVIRONMENTAL NW INC BRIDGESTONE AMERICA BRITTANY CARBULLIDO CDW GOVERNMENT INC CENTRAL PUGET SOUND REGIONAL T CHRISTOPHER PETERS CINTAS FIRE PROTECTION CONNOR PRUITT CUMMINS INC DANIEL ROBERTSON (EMPLOYEE) DELL USA LP DIAMOND PARKING SERVICES LLC FENCE SPECIALISTS INC FIRST TRANSIT GILLIG LLC GRAINGER
3,244.20 110,557,95 558.25 1,800.16 22,394.87 18.70 51,425.41 8,859.86 500,943.31 210.17 452.58 5,893.56 3,055.54 4,15.50 4,338.40 6,402.97 41,903.90 3,600 1,224.74 46,825.50 3,48.24 5,660.97 7,785.00 74,425.71 56,605.90 3,34.86 1,026.11 253.21	UNIFIRST CORPORATION UNIFIRST CORPORATION UNITED ENERGY TRADING LLC REDDAWAY VIX TECHNOLOGY USA INC WESTERN PETERBILT WILLIAMS OIL FILTER ASSOCIATED PETROLEUM WA ST DEPT OF REVENUE ABSHER CONSTRUCTION COMPANY AIRGAS-NOR PAC INC ALEXANDRA MATHER ALL STARZ STAFFING AND CONSULT AMAZON CAPITAL SERVICES INC AMY CLEVELAND CONTINENTAL BATTERY COMPANY BRAVO ENVIRONMENTAL NW INC BRIDGESTONE AMERICA BRITTANY CARBULLIDO CDW GOVERNMENT INC CENTRAL PUGET SOUND REGIONAL T CHRISTOPHER PETERS CINTAS FIRE PROTECTION CONNOR PRUITT CUMMINS INC DANIEL ROBERTSON (EMPLOYEE) DELL USA LP DIAMOND PARKING SERVICES LLC FENCE SPECIALISTS INC FIRST TRANSIT GILLIG LLC GRAINGER WESTERN FLUID COMPONENTS
3,244.20 110,557,95 558.25 1,800.16 22,394.87 18.70 51,425.41 8,859.86 500,943.31 210.17 452.58 5,893.56 3,055.54 415.50 4,338.40 6,402.97 41,903.90 36.00 1,224.74 46,825.50 0,348.24 562.95 56.00 24,350.59 52.01 6,165.39 5,660.37 7,785.00 348.24 56,605.90 334.86 1,026.11 253.21 29.00 202.69	UNIFIRST CORPORATION UNIFICS CORPORATION UNITED ENERGY TRADING LLC REDDAWAY VIX TECHNOLOGY USA INC WESTERN PETERBILT WILLIAMS OIL FILTER ASSOCIATED PETROLEUM WA ST DEPT OF REVENUE ABSHER CONSTRUCTION COMPANY AIRGAS-NOR PAC INC ALEXANDRA MATHER ALL STARZ STAFFING AND CONSULT AMAZON CAPITAL SERVICES INC AMY CLEVELAND CONTINENTAL BATTERY COMPANY BRAVO ENVIRONMENTAL NW INC BRIDGESTONE AMERICA BRITTANY CARBULLIDO CDW GOVERNMENT INC CENTRAL PUGET SOUND REGIONAL T CHRISTOPHER PETERS CINTAS FIRE PROTECTION CONNOR PRUITT CUMMINS INC DANIEL ROBERTSON (EMPLOYEE) DELL USA LP DIAMOND PARKING SERVICES LLC FENCE SPECIALISTS INC FIRST TRANSIT GILLIG LLC GRAINGER WESTERN FLUID COMPONENTS KRISTA M SHEEHY KYLE FELLMAN LAKEVIEW LIGHT & POWER CO
3,244.20 110,557.95 558.25 1,800.16 22,394.87 18.70 51,425.41 210.17 452.58 5,893.56 3,055.54 415.50 4,338.40 6,402.97 41,903.90 36.00 1,224.74 46,825.50 348.24 46,825.50 24,350.59 52.01 6,1165.39 5,660.37 7,785.00 771,612.57 56,605.90 334.86 1,026.11 253.21 29.00 202.269 143.00	UNIFIRST CORPORATION UNIFIRST CORPORATION UNITED ENERGY TRADING LLC REDDAWAY VIX TECHNOLOGY USA INC WESTERN PETERBILT WILLIAMS OIL FILTER ASSOCIATED PETROLEUM WA ST DEPT OF REVENUE ABSHER CONSTRUCTION COMPANY AIRGAS-NOR PAC INC ALEXANDRA MATHER ALL STARZ STAFFING AND CONSULT AMAZON CAPITAL SERVICES INC AMY CLEVELAND CONTINENTAL BATTERY COMPANY BRAVO ENVIRONMENTAL NW INC BRIDGESTONE AMERICA BRITTANY CARBULLIDO CDW GOVERNMENT INC CENTRAL PUGET SOUND REGIONAL T CHRISTOPHER PETERS CINTAS FIRE PROTECTION CONNOR PRUITT CUMMINS INC DANIEL ROBERTSON (EMPLOYEE) DELL USA LP DIAMOND PARKING SERVICES LLC FENCE SPECIALISTS INC FIRST TRANSIT GILLIG LLC GRAINGER WESTERN FLUID COMPONENTS KRISTA M SHEEHY KYLE FELLMAN LAKEVIEW LIGHT & POWER CO LARSEN SIGN COMPANY
3,244.20 110,557,95 558.25 1,800.16 22,394.87 18 .70 51,425.41 210.17 452.58 5,893.56 3,055.54 415.50 4,338.40 6,402.97 41,903.90 1,224.74 46,825.50 348.24 46,825.50 24,350.59 52.01 6,165.39 5,660.37 7,785.00 771,612.57 56,605.90 334.86 1,026.11 253.21 29.00 202.69 143.00 56.00	UNIFIRST CORPORATION UNIFIRST CORPORATION UNITED ENERGY TRADING LLC REDDAWAY VIX TECHNOLOGY USA INC WESTERN PETERBILT WILLIAMS OIL FILTER ASSOCIATED PETROLEUM WA ST DEPT OF REVENUE ABSHER CONSTRUCTION COMPANY AIRGAS-NOR PAC INC ALEXANDRA MATHER ALL STARZ STAFFING AND CONSULT AMAZON CAPITAL SERVICES INC AMY CLEVELAND CONTINENTAL BATTERY COMPANY BRAVO ENVIRONMENTAL NW INC BRIDGESTONE AMERICA BRITTANY CARBULLIDO CDW GOVERNMENT INC CENTRAL PUGET SOUND REGIONAL T CHRISTOPHER PETERS CINTAS FIRE PROTECTION CONNOR PRUITT CUMMINS INC DANIEL ROBERTSON (EMPLOYEE) DELL USA LP DIAMOND PARKING SERVICES LLC FENCE SPECIALISTS INC FIRST TRANSIT GILLIG LLC GRAINGER WESTERN FLUID COMPONENTS KRISTA M SHEEHY KYLE FELLMAN LAKEVIEW LIGHT & POWER CO LARSEN SIGN COMPANY LAURIE LANGLOIS
3,244.20 110,557,95 558.25 1,800.16 22,394.87 18.70 51,425.41 8,859.86 500,943.31 210.17 452.58 5,893.56 3,055.54 415.50 4,338.40 6,402.97 41,903.90 36.00 1,224.74 46,825.50 348.24 562.95 56.00 24,350.59 52.01 6,165.39 5,660.37 7,785.00 77,785.00 56,605.90 334.86 1,026.11 29.00 202.69 143.00 56.00 576.24	UNIFIRST CORPORATION UNIFICS CORPORATION UNITED ENERGY TRADING LLC REDDAWAY VIX TECHNOLOGY USA INC WESTERN PETERBILT WILLIAMS OIL FILTER ASSOCIATED PETROLEUM WA ST DEPT OF REVENUE ABSHER CONSTRUCTION COMPANY AIRGAS-NOR PAC INC ALEXANDRA MATHER ALL STARZ STAFFING AND CONSULT AMAZON CAPITAL SERVICES INC AMY CLEVELAND CONTINENTAL BATTERY COMPANY BRAVO ENVIRONMENTAL NW INC BRIDGESTONE AMERICA BRITTANY CARBULLIDO CDW GOVERNMENT INC CENTRAL PUGET SOUND REGIONAL T CHRISTOPHER PETERS CINTAS FIRE PROTECTION CONNOR PRUITT CUMMINS INC DANIEL ROBERTSON (EMPLOYEE) DELL USA LP DIAMOND PARKING SERVICES LLC FENCE SPECIALISTS INC FIRST TRANSIT GILLIG LLC GRAINGER WESTERN FLUID COMPONENTS KRISTA M SHEEHY KYLE FELLMAN LAKEVIEW LIGHT & POWER CO LARSEN SIGN COMPANY LAURIE LANGLOIS LEEANN MCNULTY
3,244.20 110,557,95 558.25 1,800.16 22,394.87 18.70 51,425.41 8,859.86 500,943.31 210.17 452.58 5,893.56 3,055.54 415.50 4,338.40 6,402.97 41,903.90 36.00 1,224.74 46,825.50 0,348.24 562.95 56.00 24,350.59 52.01 6,165.39 5,660.37 7,785.00 24,350.59 5,660.37 7,785.00 334.86 1,026.11 253.21 29,00 202.69 143.00 56.00 56.00 56.00 24,350.59 56,65.90 334.86 1,026.11 29,00 202.69 143.00 56.00 56.00 56.00 56.01 1,253.25 1,255.25	UNIFIRST CORPORATION UNIFICS CORPORATION UNITED ENERGY TRADING LLC REDDAWAY VIX TECHNOLOGY USA INC WESTERN PETERBILT WILLIAMS OIL FILTER ASSOCIATED PETROLEUM WA ST DEPT OF REVENUE ABSHER CONSTRUCTION COMPANY AIRGAS-NOR PAC INC ALEXANDRA MATHER ALL STARZ STAFFING AND CONSULT AMAZON CAPITAL SERVICES INC AMY CLEVELAND CONTINENTAL BATTERY COMPANY BRAVO ENVIRONMENTAL NW INC BRIDGESTONE AMERICA BRITTANY CARBULLIDO CDW GOVERNMENT INC CENTRAL PUGET SOUND REGIONAL T CHRISTOPHER PETERS CINTAS FIRE PROTECTION CONNOR PRUITT CUMMINS INC DANIEL ROBERTSON (EMPLOYEE) DELL USA LP DIAMOND PARKING SERVICES LLC FENCE SPECIALISTS INC FIRST TRANSIT GILLIG LLC GRAINGER WESTERN FLUID COMPONENTS KRISTA M SHEEHY KYLE FELLMAN LAKEVIEW LIGHT & POWER CO LARSEN SIGN COMPANY LAURIE LANGLOIS LEEANN MCNULTY MALLORY SAFETY & SUPPLY LLC
3,244.20 110,557,95 558.25 1,800.16 22,394.87 18.70 51,425.41 8,859.86 500,943.31 210.17 452.58 5,893.56 3,055.54 415.50 4,338.40 6,402.97 41,903.90 36.00 1,224.74 46,825.50 0,348.24 562.95 56.00 24,350.59 52.01 6,165.39 5,660.37 7,785.00 24,350.59 5,660.37 7,785.00 334.86 1,026.11 253.21 29,00 202.69 143.00 56.00 56.00 56.00 24,350.59 56,65.90 334.86 1,026.11 29,00 202.69 143.00 56.00 56.00 56.00 56.01 1,253.25 1,255.25	UNIFIRST CORPORATION UNIFICS CORPORATION UNITED ENERGY TRADING LLC REDDAWAY VIX TECHNOLOGY USA INC WESTERN PETERBILT WILLIAMS OIL FILTER ASSOCIATED PETROLEUM WA ST DEPT OF REVENUE ABSHER CONSTRUCTION COMPANY AIRGAS-NOR PAC INC ALEXANDRA MATHER ALL STARZ STAFFING AND CONSULT AMAZON CAPITAL SERVICES INC AMY CLEVELAND CONTINENTAL BATTERY COMPANY BRAVO ENVIRONMENTAL NW INC BRIDGESTONE AMERICA BRITTANY CARBULLIDO CDW GOVERNMENT INC CENTRAL PUGET SOUND REGIONAL T CHRISTOPHER PETERS CINTAS FIRE PROTECTION CONNOR PRUITT CUMMINS INC DANIEL ROBERTSON (EMPLOYEE) DELL USA LP DIAMOND PARKING SERVICES LLC FENCE SPECIALISTS INC FIRST TRANSIT GILLIG LLC GRAINGER WESTERN FLUID COMPONENTS KRISTA M SHEEHY KYLE FELLMAN LAKEVIEW LIGHT & POWER CO LARSEN SIGN COMPANY LAURIE LANGLOIS LEEANN MCNULTY

01	EFT	00014173	06/29/2023
01	EFT	00014174	06/29/2023
01	EFT	00014175	06/29/2023
01	EFT	00014176	06/29/2023
01	EFT	00014177	06/29/2023
01	EFT	00014178	06/29/2023
01	EFT	00014179	06/29/2023
01	EFT	00014180	06/29/2023
01	EFT	00014181	06/29/2023
01	EFT	00014182	06/29/2023
01	EFT	00014183	06/29/2023
01	EFT	00014184	06/29/2023
01	EFT	00014185	06/29/2023
01	EFT	00014186	06/29/2023
01	EFT	00014187	06/29/2023
01	EFT	00014188	06/29/2023
01	EFT	00014189	06/29/2023
01	EFT	00014190	06/29/2023
01	EFT	00014191	06/29/2023
01	EFT	00014192	06/29/2023
01	EFT	00014193	06/29/2023
01	EFT	00014194	06/29/2023
01	EFT	00014195	06/29/2023
01	EFT	00014196	06/29/2023
01	EFT	00014197	06/29/2023
01	EFT	00014198	06/29/2023
01	EFT	00014199	06/30/2023
01	EFT	00014200	06/30/2023
01	EFT	00014201	06/30/2023
01	EFT	00014202	06/30/2023
01	EFT	00014203	06/30/2023
01	EFT	00014204	06/30/2023
Total Payn	nents		

1,072.07	MOHAWK MFG & SUPPLY
99.14	MUNCIE RECLAMATION & SUPPLY CO
10,000.00	NBCUNIVERSAL LLC
9,900.00	NORTHWEST LIFT & EQUIPMENT
169,586.62	PACIFIC POWER PRODUCTS
694.36	ROBBLEES TOTAL SECURITY INC
359.81	SEAN DERRY
218.06	SEATTLE AUTOMOTIVE DIST.
21.86	SHAWN HARRIS
56.00	SHUPERT E FOWLKES II
2,309.31	SOUTH TACOMA GLASS
787.28	STANDARD PARTS CORP
6,620.99	TACOMA DODGE CHRYSLER JEEP
1,715.41	TACOMA SCREW
27,078.78	THE AFTERMARKET PARTS CO LLC
2,649.96	UNIFIRST CORPORATION
1,487.96	REDDAWAY
494.87	VALIN CORPORATION
129.36	WA ST CORRECTIONAL IND
483.73	WAXIE SANITARY SUPPLY
1,831.50	WESMAR
17,577.02	WESTERN PETERBILT
558.36	WHELEN ENGINEERING CO INC
101.32	WILLIAMS OIL FILTER
1,684.57	ASSOCIATED PETROLEUM
375.00	WSTA
257.28	JERRY BLADES (EMPLOYEE)
148.50	LARSEN SIGN COMPANY
67,056.67	GREAT WEST RETIREMENT
,	ICMA RETIREMENT
- /	NAVIA BENEFIT SOLUTIONS
15,384.05	TACOMA EMPLOYEES RETIREMENT SY
\$16,807,389.38	

Page 42 of 83

2nd Quarter 2023 Contracts Report

Report to Board of Commissioners Sole Source Over \$10,000 Approved by the CEO Contracts and Amendments - \$100,000 to \$200,000 Approved by the CEO

Sole Source Over \$10,000 Awarded from 04/01/23 through 06/30/23					
Name & Contract #	Explanation	Amount	Eff. Date		
EDM Technology #1699	Fare media tickets for HSA	\$28,800	4/10/23		
Contracts and Amendme	ents - \$100,000 to \$200,000 awarded from 04/01	/23 through 00	5/30/23		
Name & Contract # Explanation Amount Eff. Date					
Advance Environmental Inc	Unit Priced On-Call Pressure Washington	\$200,000	4/18/23		
#1542	Services				
Newton Building and	Unit Priced On-Call Painting Services	\$200,000	6/6/23		
Development #1670					
Mayes Testing Engineers Inc	Materials Testing and Inspection services to	\$100,000	6/9/23		
#PT-20-19	support the MOBI Project				

Sole Source: A circumstance when the vendor is the sole provider of licensed or patented goods or services or has specialized knowledge or skill needed for a project when there is limited time and vendors with the expertise.

PIERCE TRANSIT BOARD OF COMMISSIONERS REGULAR BOARD MEETING MINUTES

June 12, 2023

CALL TO ORDER

Chair Campbell called the regular board meeting to order at 4:02 p.m.

ROLL CALL

Commissioners present: Marty Campbell, Chair of the Board, Pierce County Councilmember Olgy Diaz, City of Tacoma Councilmember
Daryl Eidinger, Mayor of the City of Edgewood (*representing Edgewood and Puyallup*) Ryan Mello, Pierce County Councilmember
Shannon Reynolds, City of Fircrest Councilmember (*representing Fircrest and University Place*)
Kim Roscoe, Mayor of Fife (*representing Fife/Milton/Pacific/Auburn/Gig Harbor Ruston/Steilacoom*)
Kristina Walker, Vice Chair of the Board, Deputy Mayor of City of Tacoma Jason Whalen, City of Lakewood Mayor

Commissioners excused: John Hoheusle, President of ATU 758, Represents IAM and ATU John Hines, City of Tacoma Councilmember

Staff present: Mike Griffus, Chief Executive Officer Grantley Martelly, Chief Operating Officer Deanne Jacobson, Clerk of the Board Brittany Carbullido, Assistant to the CEO/Deputy Clerk of the Board Abraham Weill, Counsel from K&L Gates

FLAG SALUTE

Chair Campbell stated that we gratefully honor and acknowledge that we rest on the traditional lands of the Puyallup People.

Chair Campbell led attendees in the Flag Salute, followed by a moment of silence.

OPENING REMARKS AND HOUSEKEEPING ITEMS

Chair Campbell welcomed board members, staff, and citizens to the meeting and provided attendees with instructions for meeting participation.

Pierce Transit Board of Commissioners Regular Meeting

June 12, 2023 Page 1

PRESENTATIONS

1. Honoring Kenneth Maingi for Operator of the Month for May 2023

Transportation Assistant Manager Scott Gaines honored Operator Kenneth Maingi for being selected Operator of the Month for May 2023. He detailed his accomplishments, highlighting his excellent service to customers, attention to safety, always going the extra mile to help the agency, and noting that he has a perfect accident record.

Mr. Maingi expressed that he was honored to receive the award and noted that he loves what he does for the community. He thanked the Board for honoring him.

On behalf of the Board, Chair Campbell thanked Mr. Maingi for his work and leadership in the community.

SPECIAL BUSINESS

1. Resolution No. 2023-005 (2023-003 SIC), Acknowledging Pierce Transit's Commitment to Support Youth Well-Being and Combat Youth Violence

Vice-Chair Walker *(Commissioner Reynolds arrived at 4:10 p.m.)* expressed the importance of this work in the community, noting that it was a collaborative effort to set up "Youth Safe Zones." She acknowledged the youth-focused work that Joint Municipal Action Committee (JMAC) has been doing.

Chair Campbell thanked Vice-Chair Walker for her leadership in this important work and applauded Pierce Transit for being at the table for this work.

Commissioners Roscoe and Walker <u>moved</u> and seconded to adopt Resolution No. 2023-005 (2023-003 SIC), Acknowledging Pierce Transit's Commitment to Support Youth Well-Being and Help Combat Youth Violence by Providing Access to Youth Programs in the Pierce Transit Service Area.

Motion carried, 7-0.

PUBLIC COMMENT

Chair Campbell provided participation instructions to the public and opened public comment.

Laura Svancarek, Commute Trip Reduction and Advocacy Manager from Downtown on the Go!, expressed concern about the Bus Rapid Transit project and the lack of solid communication with the public. She noted there are a lot of negative rumors about the state of the project. She expressed that the project is important and people are paying attention and want to know what's going on. She noted her frustration about today's study session meeting on the Bus Rapid Transit project being cancelled.

June 12, 2023 Page 45 of 83 Page 2 Ms. Svancarek also noted that she rides Route 48 and suggested adding covered shelters with seats at the stop by Lincoln Park.

Chair Campbell noted that CEO Griffus will discuss the Bus Rapid Transit project a little later today.

There being no other members from the public wishing to speak, Chair Campbell closed public comment.

CONSENT AGENDA

(Items listed below were distributed to Commissioners in advance for reading and study and are enacted with one motion. Item(s) may be moved to the Action Agenda at the request of a commissioner.)

Commissioners Walker and Roscoe **moved** and seconded to approve the consent agenda as presented.

Motion carried, 7-0.

- Approval of Vouchers, May 1-31, 2023 Operating Fund #10 Self-Insurance Fund #40 Capital Fund #90 Payment Nos. 380738 through 380952 Wire Nos. 13645 through 13905 No Advance Travel Checks Total \$8,768,987.07
- 2. Approval of Minutes: May 8, 2023, Regular Board Meeting
- 3. FS 2023-021, authorized the Chief Executive Officer to enter into and execute a multi-year revenue sharing contract with Lamar Transit, LLC, to generate revenue with an Advertising Sales and Placement Services Contract to generate a minimum of \$4,680,000 over the life of the contract.

ACTION AGENDA

1. FS 2023-022, Appointing Members to the Community Transportation Advisory Group (CTAG)

Community Development Coordinator Tammy Apthorp presented on the item. She reviewed the role of the CTAG committee and gave an overview of the process to recruit candidates. She advised that two applications were received and gave a brief overview of the candidates' background and experience that qualified them for the position.

Commissioners Walker and Whalen **moved** and seconded to approve Resolution No. 2023-006 (*Resolution No. 2023-004 SIC*), appointing Kye Robinson to a CTAG term

Pierce Transit Board of Commissioners Regular Meeting

June 12, 2023 46 of 83 Page 3 beginning June 22, 2023, and ending June 22, 2026, and Parker Hill to a CTAG alternate term beginning July 22, 2023, to fill any vacancy that occurs within the next 12 months

The motion <u>carried</u>, 7-0.

2. FS 2023-023, Authorize the Chief Executive Officer Execute a Multi-Year Lease Renewal Agreement with Jenco Development Company, LLC, for the Property Located at 104th Street Court South in Lakewood

Chief Operating Officer Grantley Martelly presented on the item and noted that Pierce Transit has been leasing the property since 1999 and the property is utilized by our current paratransit service provider. He provided an overview of the terms of the lease and responded to questions *(Commissioner Mello arrived at 4:26 p.m.)* relating to the triple net expenses.

Commissioners Walker and Roscoe **moved** and seconded to authorize the Chief Executive Officer to enter into and execute a multi-year lease renewal agreement with Jenco Development Company, LLC, for the property located at 104th Street Court South in Lakewood in an amount not to exceed of \$1,257,648.

Motion <u>carried</u>, 8-0.

3. Election of Chair and Vice Chair for Leadership Role from July 2023 – June 2024.

Chair Campbell provided an overview of the Pierce Transit Bylaws relating to the term limits and election of the Chair and Vice-Chair.

Commissioner Roscoe nominated Vice Chair Walker to serve as the Chair.

Vice Chair Walker accepted the nomination, and no other nominations were received.

Vice Chair Walker was unanimously elected to serve as Chair from July 2023 through June 2024.

Chair Campbell opened the floor to receive nominations for the Vice Chair position.

Vice Chair Walker nominated Commissioner Roscoe to serve as the Vice Chair.

Commissioner Roscoe accepted the nomination, and no other nominations were received.

Commissioner Roscoe was unanimously elected to serve as Vice Chair from July 2023 through June 2024.

Pierce Transit Board of Commissioners Regular Meeting

June 12, 2023 Page 47 of 83 Page 4

STAFF UPDATES

1. CEO'S Report

CEO Griffus reported on the following items:

- Provided an update on the 2023 Pierce Transit Roadeo that was held Saturday, June 4th, and noted that it was a well-attended event. He congratulated Pierce Transit Operators John Waight and Bonnie Mitchell, who will go on to compete at the Washington State Roadeo in Vancouver in August.
- Recently attended the Washington State Transit Association's quarterly Board meeting. These meetings provide us with a great opportunity to collaborate with our peer transit agencies and discuss industry needs and mutual legislative priorities.
- Reported on the cancellation of today's BRT study session, noting that the Agency understands the desire of community members to receive an update on this project; however, the project team is still working through issues that arose from the value engineering session that concluded on June 1st.

He reported that the Agency is also analyzing the potential impact of post-COVID ridership data on the project's FTA rating. Staff needs additional time to work through these issues so we can appropriately advise the Board and the community on the best path forward. A comprehensive update will be provided in July.

INFORMATIONAL BOARD ITEMS

1. Chair's Report

Chair Campbell reported on the following:

• The next Service Delivery and Capital Committee meeting will be held Thursday, June 15, beginning at 3:00 p.m.

2. Sound Transit Update

Vice Chair Walker detailed the work that the Rider Experience Committee has been involved in; namely, a focus on the Fare Ambassador Program, efforts to streamline fares, and work around keeping the system, including elevators and escalators, in a state of good repair. She also reported that the Hilltop Link is expected to open in August/September and the fares will be consistent with Pierce Transit fares.

Commissioner Roscoe detailed the work that the System Expansion Committee has been focusing on, highlighting the committee recently awarded a contract for the City of Auburn Transit Station that was funded in ST2. She detailed the work being done on the Everett Link Station on alignment and station locations, noting that the project

Pierce Transit Board of Commissioners Regular Meeting

June 12, 2023 Page 48 of 83 Page 5 is gearing up for a large amount of right of way acquisition, which will provide for an expansion of services.

3. Puget Sound Regional Council Transportation Policy Board Update

Commissioner Mello provided an overview of the work that was conducted at the last meeting, noting that the Policy Board received an overview of the FTA's annual adjustments, actuals vs. estimates to the FTA's appropriations. The Board also received a legislative update focusing on major items such as housing, ADA planning and safety. He announced that PSRC is hosting a regional safety summit on June 29 starting at 9:00 a.m. at the Seattle Convention Center for all modes of transportation.

4. Commissioners' Comments

No comments were provided.

EXECUTIVE SESSION

There was no Executive Session held.

ADJOURMENT TO CLOSED SESSION

Commissioners Walker and Roscoe **moved** and seconded to adjourn the meeting to closed session at 4:50 p.m. to discuss labor negotiations, pursuant to RCW 42.30.140(b).

Motion carried, 8-0.

Deanne Jacobson Clerk of the Board Marty Campbell, Chair Board of Commissioners



ITLE:Adoption of Title VI Equity Analysis for TemporarySuspension of Route 101, Gig Harbor Trolley Service	DIVISION: Planning & Community Development
RELATED ACTION: N/A	SUBMITTED BY: Tina Lee, Planning Manager
ATTACHMENTS:	RELATION TO STRATEGIC PLAN: N/A
Exhibit A, Title VI Service Equity Analysis	BUDGET INFORMATION: N/A
Exhibit B, 2023 Gig Harbor Trolley Service Brochure	

BACKGROUND:

At the beginning of the Covid Pandemic Pierce Transit's Scheduling department had to do multiple emergency service cuts due to a variety of factors, including loss of operators, loss of riders, and a continuing changing environment. As of the March 2023 service change, Pierce Transit has recovered 85% of its annual service hours from Pre-Covid (March 2020). Route 101, Gig Harbor Trolley Service is a seasonal route that typically runs between June-September, seven days a week. Unfortunately, due to the current ongoing shortage of Transit Operators, Pierce Transit is not able to operate this seasonal service as planned Summer 2023.

Planning staff worked with City of Gig Harbor representatives to identify a reduced service level which would provide benefit to community. The Route 101 will operate this summer providing hourly service between the historic downtown Gig Harbor waterfront district, Harbor Hill, and the Uptown shopping district. The reduced service levels will run twice a week on Thursdays and Saturdays from July 1 through August 31. Regular bus fares will be charged; youth ages 18 and under ride free. Even with these reduced service levels, the Gig Harbor Trolley will continue to offer fun and affordable summer activity for families, reduce traffic and the need for parking along the Gig Harbor waterfront, and benefits the environment over driving a single occupancy vehicle.

The Pierce Transit Code of Resolution states:

1.60.010(A): Pierce Transit will hold a public hearing when any fare changes lasting longer than a 6-month demonstration period are proposed or any major service changes are proposed. A major service change shall be defined as any change in service lasting 12 months or more on any individual route that would add or eliminate twenty percent or more of the route revenue miles or twenty percent or more of the route revenue hours. All major service changes and all non-demonstration, system-wide, fare changes will be subject to an equity analysis which includes an analysis of adverse effects on minority and low - income populations.

The reduced Route 101 Gig Harbor Trolley service levels reflect a 96% reduction in weekly trips compared to 2021 service, 65% reduction in weekly service hours and 89% reduction in weekly service miles. Therefore, the temporary suspension of Route 101 trips constitutes a major service change.

Planning Staff prepared the Title VI Service Equity Analysis that was presented during the Public Hearing portion of the July 10, 2023, Board of Commissioners meeting. Staff used Remix (<u>www.remix.com</u>) to aid in the Title VI analysis. Remix allows users to easily calculate the demographic information within a quarter mile of a route's stops. 2020

Census and 2017-2021 American Community Survey data are utilized for this analysis. The analysis identified that there is no disparate impact due to changes in frequency and no disproportionate burden due to changes in service frequency.

To inform the public of the temporary reduction in Route 101 service, staff issued a press release, a Gig Harbor Trolley rider brochure, information on Pierce Transit's website, and social media. Pierce Transit also conducted in person outreach at the Maritime Gig Festival and will share Route 101, Gig Harbor Trolley, information at outreach events throughout our service area this summer.

STAFF RECOMMENDATION:

Accept the Title VI Service Equity Analysis for the Route 101, Gig Harbor Trolley Temporary Suspension of Service.

ALTERNATIVES:

Additional service could only be operated with additional staffing. An alternative could be to cut other vital regularly scheduled service; however, staff does not recommend this alternative.

PROPOSED MOTION:

Move to: Approve Resolution No. 2023-007, adopting the Title VI Service Equity Analysis for the Route 101, Gig Harbor Trolley Service, as presented in Exhibit A.

RESOLUTION NO. 2023-007

A RESOLUTION of the Board of Commissioners of Pierce Transit Adopting the Title VI Equity Analysis for 1 Temporary Suspension of Route 101, Gig Harbor Trolley Service 2 3 WHEREAS, Pierce Transit is a recipient of federal funds and operates more than 50 fixed-route vehicles 4 in an area with greater than 200,000 population and is therefore required to demonstrate compliance with 5 FTA Circular 4702.1B by evaluating any major service change at the planning and programming stages to 6 7 determine whether those changes have discriminatory impact; and WHEREAS, Pierce Transit has operated seasonal Route 101, Gig Harbor Trolley service since 2014 8 9 seven days a week from June through September; and WHEREAS, Pierce Transit continues to experience staffing shortages, including Transit Operator and Maintenance staff, impacting the agency's ability to add service including seasonal Route 101; and WHEREAS, Pierce Transit's Major Service Change Policy, as well as Pierce Transit's Code (Ch. 1.60 -Public Hearing Procedures), require a Title VI analysis and a public hearing to be undertaken when a route is changed by twenty percent or more; and WHEREAS, Pierce Transit has worked with our partners at the City of Gig Harbor to identify a temporary service level that can be accommodated with available resources; and WHEREAS, the 2023 seasonal Route 101, Gig Harbor Trolley, will operate from July 1 through August 31 with hourly service running twice a week on Thursdays and Sundays; and WHEREAS, this reduced service reflects more than a 20 percent reduction in service constituting a major service change; and WHEREAS, the Title VI Service Equity Analysis completed pursuant to FTA Circular 4701.1B identified that there is no disparate impact to minority populations nor disproportionate burden to low-income populations due to this reduction in service frequency. NOW THEREFORE, BE IT RESOLVED by the Board of Commissioners of Pierce Transit as follows: <u>Section 1</u>. The Board of Commissioners hereby adopts the Title VI Service Equity Analysis for Route 101, Gig Harbor Trolley Service, as presented in Exhibit A. ADOPTED by the Board of Commissioners of Pierce Transit at their regular meeting thereof held on the 10th day of July 2023. 30

.		PIERCE TRANSIT
1		PIERCE I RANSII
2		
3 4		Kristina Walker, Chair
5 6		Board of Commissioners
0 7		
8	ATTEST/AUTHENTICATED	
9		
10 11	Deanne Jacobson, CMC	
12	Clerk of the Board	
	1	

Resolution No. 2023-007

Exhibit A

Pierce Transit

Title VI Service Equity Analysis

Pursuant to FTA Circular 4702.1B

Route 101 Temporary Suspension

July 2023

Pierce Transit – Scheduling Dept.

PIERCE TRANSIT TITLE VI SERVICE EQUITY ANALYSIS ROUTE 101 TEMPORARY SUSPENSION TABLE OF CONTENTS

1 INTRODUCTION	
2 BACKGROUND	1
2.1 ACTION	
3 TITLE VI POLICIES AND DEFINITIONS	2
3.1 PIERCE TRANSIT MAJOR SERVICE CHANGE POLICY	2
3.2 PIERCE TRANSIT DISPARATE IMPACT POLICY	2
3.3 PIERCE TRANSIT DISPROPORTIONATE BURDEN POLICY	
4 METHODOLOGY	
5 EFFECTS OF SERVICE CHANGE ON LOW-INCOME AND MINORITY POPULATIONS	
5.1 FREQUENCY CHANGES	5
5.2 DISPARATE IMPACT ANALYSIS	5
5.3 DISPROPORTIONATE BURDEN ANALYSIS	5
6 OUTREACH AND DECISION MAKING	6
7 APPENDIX	7
7.1 MAP OF ROUTES MEETING THRESHOLD FOR MAJOR SERVICE CHANGE	7
7.2 MAP OF ROUTE 101	
7.3 MAP OF ROUTE 100 AND ROUTE 101 INTERSECTION	9

PIERCE TRANSIT TITLE VI SERVICE EQUITY ANALYSIS ROUTE 101 TEMPORARY SUSPENSION

1 INTRODUCTION

• Title VI of the Civil Rights Act of 1964 prohibits discrimination on basis of race, color, or national origin in programs and activities receiving Federal financial assistance. This analysis was conducted in compliance with Federal Transit Administration (FTA) Circular 4702.1B, which requires any FTA recipient serving a population of 200,000 or greater to evaluate any fare change and any major service change at the planning and programming stages to determine whether those changes have a discriminatory impact. This document is a Title VI analysis of the temporary suspension of some Pierce Transit Route 101 trips. Route 101 is a seasonal route which has historically run within the timeframe of June - September.

2 BACKGROUND

- With a shortage of staff due to the COVID-19 Pandemic, Pierce Transit has had to balance its available resources with the demand of its customers. Routes with lower ridership, reduced fare revenues and unsatisfactory performance metrics have been and are currently weighed to ensure system-wide productivity.
- As of the March 2023 service change, Pierce Transit has recovered 85% of its annual service hours from Pre-Covid (Mar 2020).
- The Route 101, also known as the Gig Harbor Trolley, is a seasonal route that typically runs daily between June-September. However, in 2023 the route is proposed to only run two days a week from July 1 August 31. Compared to 2021 seasonal service, the Route 101 will operate 96% less trips. This temporary suspension of trips also reflects 65% reduction in weekly service hours operated and 89% reduction in weekly miles operated.
- The route operates in a similar fashion to Pierce Transit's Route 100, but often with a lower frequency and a specially wrapped bus design. As illustrated in the Appendix 7.3 Map, Route 101 intersects with 74% of the existing, non-seasonal Route 100.
- While the trolley has run from 2014 2023 (did not run in 2020 or 2022 due to the COVID-19 Pandemic), Pierce Transit's allocated hours to the trolley would best be utilized to higher efficiency routes and routes that don't overlap with other routes at such a high percentage.
- Pierce Transit's Major Service Change Policy as well as Pierce Transit Code (Ch. 1.60 Public Hearing Procedures) require a Title VI analysis and a public hearing to be undertaken when a route is changed by twenty percent or more. The temporary suspension of portions of Route 101 service constitutes a major service change.

2.1 ACTION

- Throughout the course of the pandemic, Pierce Transit Staff aimed to maintain service on higher-ridership days, trips and routes while also considering the effects to regional access and impacts to low income and minority communities. Additionally, seasonal routes, like the Route 101, were considered each year but were only operated if the supply of transit operators could meet the demand. Datasets that aided in this decision-making include: annualized route productivity, daily ridership trends (both prior to and during the pandemic), and 2021 Census Block data for minority and low-income populations within the service area.
- To inform the public of the changes in service, staff issued press releases, rider alerts, and utilized technology to communicate changes throughout the rapidly changing pandemic.
- Route 101, due to its temporary suspension of trips, was subsequently processed as a Major Service Change with an equity analysis to identify and evaluate adverse effects on minority and low-income populations.
- Results of that analysis for Route 101 are contained in this report, showing the percentage of burden borne by minority and low-income populations.

3 TITLE VI POLICIES AND DEFINITIONS

Pierce Transit's Board of Commissioners adopted three new policies in February 2013 related to Title VI that guide this analysis: Major Service Change Policy; Disparate Impact Policy; and Disproportionate Burden Policy. The requirement for these policies comes from Federal Transit Administration (FTA) Circular 4702.1B, "Title VI Requirements and Guidelines for Federal Transit Administration Recipients" which became effective October 1, 2012. The Circular requires any FTA recipient that operates 50 or more fixed route vehicles in peak service and serving a population of 200,000 persons or greater to evaluate any fare change and any major service change at the planning and programming stages to determine whether those changes have a discriminatory impact.

3.1 PIERCE TRANSIT MAJOR SERVICE CHANGE POLICY

The purpose of this policy is to establish a threshold that defines a major service change and to define an adverse effect caused by a major service change.

A major service change is defined as any change in service on any individual route that would add or eliminate more than <u>twenty percent</u> of the route revenue miles or <u>twenty percent</u> of the route revenue hours. All major service changes will be subject to an equity analysis which includes an analysis of adverse effects on minority and low-income populations. An adverse effect is defined as a geographical or time-based reduction in service which includes but is not limited to: span of service changes, frequency changes, route segment elimination, re-routing, or route elimination.

3.2 PIERCE TRANSIT DISPARATE IMPACT POLICY

The purpose of this policy is to establish a threshold which identifies when adverse effects of a major service change or any fare change are borne disproportionately by minority populations.

A disparate impact occurs when the minority population¹ adversely affected by a fare or service change is <u>ten percent</u> more than the average minority population of Pierce Transit's service area. Disparate impacts on routes with either span of service changes and/or frequency changes will be determined by analyzing all routes with such changes together. Disparate impacts on routes with segment elimination, re-routing, or route elimination will be determined on a route by route basis.

If Pierce Transit finds a potential disparate impact, the agency will take steps to avoid, minimize or mitigate impacts and then reanalyze the modified service plan to determine whether the impacts were removed. If Pierce Transit chooses not to alter the proposed changes, the agency may implement the service or fare change if there is substantial legitimate justification for the change AND the agency can show that there are no alternatives that would have less of an impact on the minority population and would still accomplish the agency's legitimate program goals.

3.3 PIERCE TRANSIT DISPROPORTIONATE BURDEN POLICY

The purpose of this policy is to establish a threshold which identifies when the adverse effects of a major service change or any fare change are borne disproportionately by low-income² populations.

A disproportionate burden occurs when the low-income population adversely affected by a fare or service change is <u>five percent</u> more than the average low-income population of Pierce Transit's service area. Disproportionate burden on routes with either span of service changes and/or frequency changes will be determined by analyzing all routes with such changes together. Disproportionate burden on routes with segment elimination, re-routing, or route elimination will be determined on a route by route basis.

If Pierce Transit finds a potential disproportionate burden, the agency will take steps to avoid, minimize or mitigate impacts and then reanalyze the modified service plan to determine whether the impacts were removed. If Pierce Transit chooses not to alter the proposed changes, the agency may implement the service or fare change if there is substantial legitimate justification for the change AND the agency can show that there are no alternatives that would have less of an impact on low-income population and would still accomplish the agency's legitimate program goals.

4 METHODOLOGY

Once routes with major service changes or eliminations were identified, Pierce Transit Staff used Remix (<u>www.remix.com</u>) to aid in further Title VI analysis. Remix allows users to easily calculate the demographic information within a quarter mile of a route's stops using the following steps:

1. Get the population near a route, including its low income and minority percentage.

¹ <u>Minority Population</u> – Persons identifying themselves as a race other than white or of Hispanic origin, self-reported in the U.S. Census.

² Low-Income Population – Persons reporting as being under the federal household poverty limit as defined by the U.S. Department of Health and Human Services. In 2023, the poverty limit is \$30,000 for a family of four.

- For each route, build a shape that represents the area within quarter mile of any of its stops.
- Intersect the catchment area with 2017-2021 ACS Census data. Get a list of block groups and the percentage overlap with each.
- For each block group, take the percentage of overlap and multiply it by the block group's statistics.

Get the population, minority population, and low income population for each group and sum them together. This is the total population a route could serve.

Pierce Transit staff then used the following steps to estimate potential impacts to low-income and minority populations served by each route. Calculations can be found in section 5 of this report.

- 2. Compare the number of people-trips, before and after.
 - Multiply the population near a route times the number of trips it makes (per year) to get "people-trips".
 - Repeat for low-income and minority populations to get "low income people-trips" and "minority people trips".
 - Compare these numbers between the before and after versions of the route, to get a set of people-trip differences.
- 3. Get the total difference in people-trips across the transit system.
 - Repeat the process above for every route in the transit system.
 - Sum together the difference in people trips. This will return three numbers: total difference in people-trips, total difference in lowincome people-trips, and total difference in minority people trips.
- 4. Calculate the change borne by low-income and minority populations.
 - Divide the total difference in low-income people trips by the total difference in people-trips to get the percentage of change borne by those with low incomes.
 - Repeat for minority people-trips.
- 5. Compare the percentage change to the average in the service area.
 - Calculate the average percentage of low-income and minority populations across the entire service area.
 - Subtract from the change borne by those populations.
 - Get two final numbers: the delta between the impact this set of transit changes had on low income and minority populations compared to any average change.

5 EFFECTS OF SERVICE CHANGE ON LOW-INCOME AND MINORITY POPULATIONS

Pierce Transit is required to evaluate changes to span and frequency as separate categories in order to determine whether disparate impacts or disproportionate burdens exist at a systematic level under each category. Conversely, changes to routing—in this case, route suspension—is required to be analyzed on a route-by-route basis to determine disparate impacts/disproportionate burdens.

5.1 FREQUENCY CHANGES

Table 5-1 illustrates the impact to minority and low-income populations served by Route 101. See Appendix 7.1 and 7.2 for a map of Route 101.

	Be	ore Suspens	ion (2021)		Af	ter Suspens	ion (202	3)		Di	fference				
Route	(within 1/4	Low Income	Minority	Trips (Annuall y)		Low Income	Minori ty	Trips (Annuall y)	People-Trips (Population * Trips)	Low Income People-Trips	Minority	Change Borne by Low Income	IVIINORITI	Change in Annual Trips	Trip Count Change from Original
101	6,385	4.35%	16.48%	2,840	6,385	4.35%	16.48%	117	-17,386,355	-756,163	-2,864,567	4%	16%	-2,723	-96%
Total									-17,386,355	-756,163	-2,864,567				

Source: Remix Title VI Engine, US Census Bureau, 2017-2022 American Community Survey (ACS) 5-Year Estimates.

	Low Income	Minority
Change Borne By	4.3%	16.5%
PTBA Average	10.5%	40.5%
Difference	-6.2%	-24.0%

5.2 DISPARATE IMPACT ANALYSIS

Pierce Transit's policy states that a disparate impact occurs when the **minority** population adversely affected by a fare or service change is **10% more** than the average minority population of Pierce Transit's service area.

Of the population affected by proposed changes to service **frequency**, 16.5% is minority (Table 5.1), 24% less than the system average. Because the minority population affected is not more than 10% of the average minority population of Pierce Transit's service area, there is no disparate impact due to changes in frequency.

5.3 DISPROPORTIONATE BURDEN ANALYSIS

Pierce Transit's policy states that a disproportionate burden occurs when the **low-income** population adversely affected by a fare or service change is **5% more** than the average low-income population of Pierce Transit's service area.

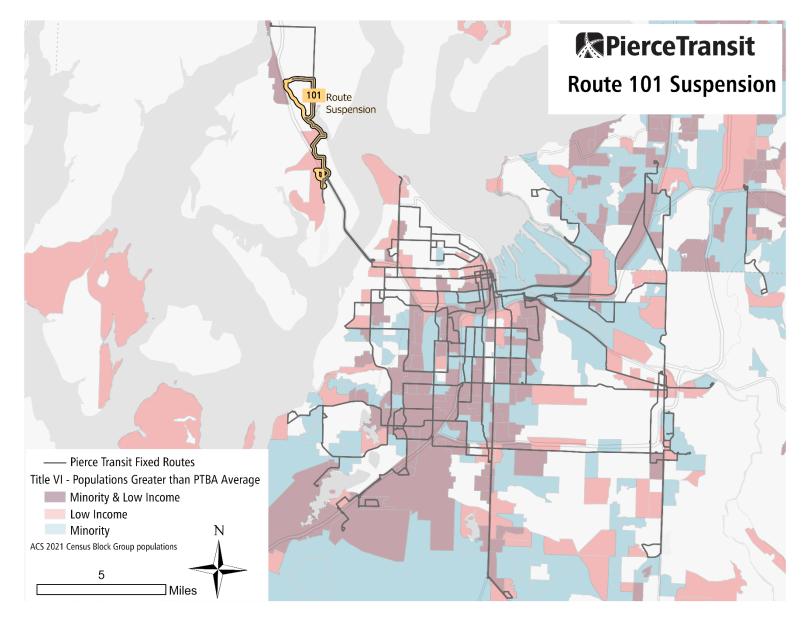
Of the population affected by proposed changes to service **frequency**, 4.3% is low income (Table 5.1). This is 6.2% less than the system average low-income population of 10.5%. Because the low income population affected is not more than 5% of the average low income population of Pierce Transit's service area, there is no disproportionate burden due to changes in service frequency.

6 OUTREACH AND DECISION MAKING

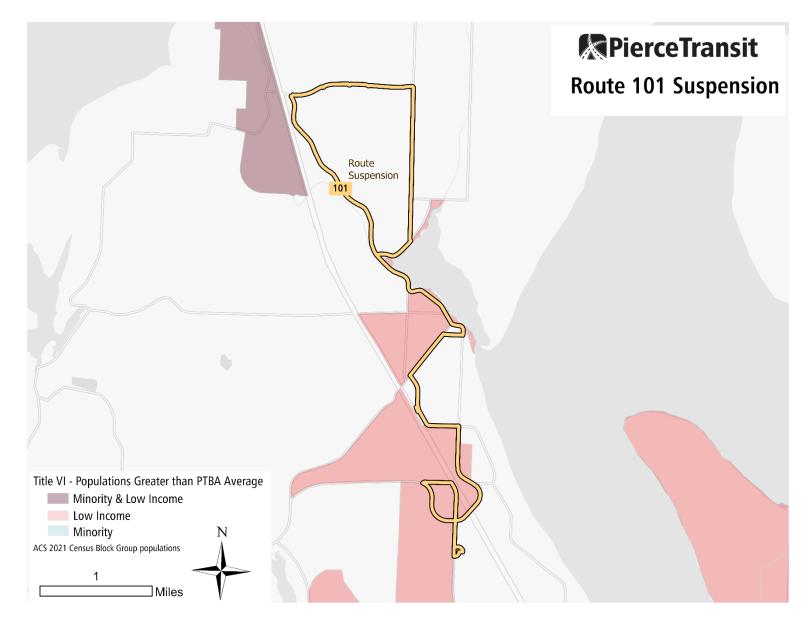
The temporary suspension of Route 101 trips is considered a major service change under Pierce Transit's Major Service Change Policy and requires a Title VI Service Equity Analysis and public outreach. Since this evaluation is being completed before the public hearing, public comments at this time are not available. However, Pierce Transit's Board of Commissioners will hold a Public Hearing on the suspension of Route 101 trips on July 10, 2023. Legal notices will be published on June 29, 2023, 10 days in advance of the Public Hearing. The legal notice will also be published on Pierce Transit's web site in advance of the public hearing.

7 APPENDIX

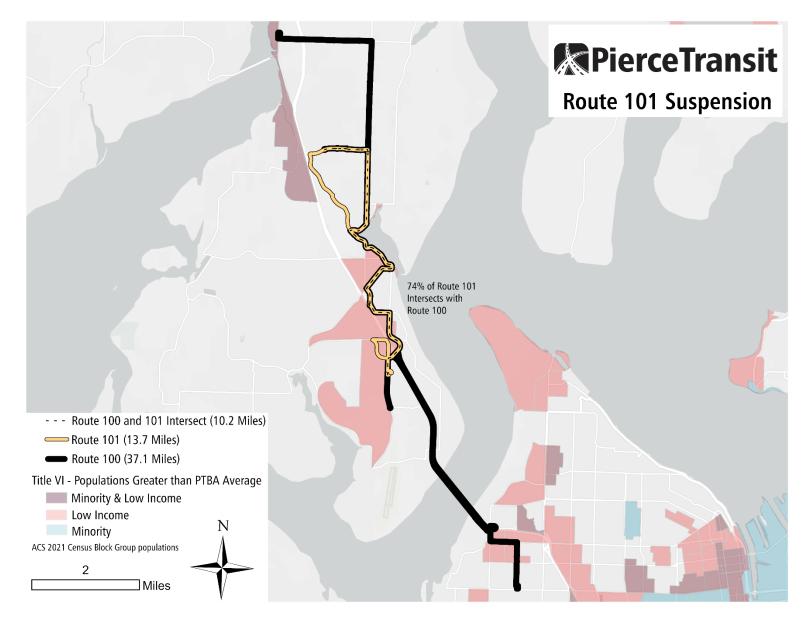
7.1 MAP OF ROUTES MEETING THRESHOLD FOR MAJOR SERVICE CHANGE



7.2 MAP OF ROUTE 101



7.3 MAP OF ROUTE 100 AND ROUTE 101 INTERSECTION



FOR LIVE BUS INFORMATION

Use a bus locator app, such as **Transit**. Transit is your one-stop app for planning a trip, finding out when the next bus will arrive, and paying your fare.



Another way to get live bus information using any phone is to text or call **253.533.7084** and enter your trolley stop number found on the pole.

EXPLORE GIG HARBOR!

Gig Harbor is a wonderful place to explore, especially in the summertime! Climb aboard the PT Trolley Route 101 and discover your new favorite places. Find event and destination details online: VisitGigHarborWA.com

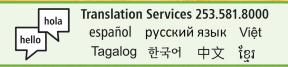
BRING YOUR BIKE




Trolleys have racks that hold bikes. Gig Harbor has several biking trails close to Trolley stops.



Only service dogs are allowed on board the trolleys.







PierceTransit.org • 253.581.8000 • TTY: 711 PierceTransit.org • 253.581.8000 • TTY: 711

PT TROLLEY, Pierce Transit's Route 101,

provides convenient service between the historic downtown Gig Harbor waterfront district, Harbor Hill and the Uptown shopping district. Trolleys also connect with other routes at the Kimball Drive Park & Ride.

PT TROLLEY	FARES	Tro sa	lley Fares are the me as Bus Fare	he	, ,
Adult for ages 19-64	One Ride	All Day Local	All Day Regional	an a	
Full Fare	\$2	\$5	\$8		
Pay with ORCA LIFT Card*	\$1	\$2.50	\$4		
Discounted for ages 65+, individuals with	One Ride	All Day Local	All Day Regional		
disabilities or Medicare card holders**	\$1	\$2.50	\$4		
Youth for ages 18 and under	FREE	Youth 13 encouraged t ORCA card school or mid the driver if		Ki Park y the PT conne	
Priece Transit	Trica Pay Day cash	with an ORCA Pass, Monthly (farebox does	apply at info.myorca.com/ ed Fare Permit when boar card, Transit app /30 Day Pass or e s not issue change LLEY STOP SI	, All exact e.)	Tree Route 101 ROLLE STOP
	TO DOW Uptown Gig Harbor Kimt Dir Shopping Ctr Park & 1 2 3:05pm 3:1 4:05 4:1 5:05 5:1 5:05 5:1 5:05 5:1	All Peacock Hill & Peacock Hill & Bor Bor A 3:28 A 4:28 A 5:28	TO UPTOWN eacock Kimball Upt Hill & Drive Gig H gen Blvd Park & Ride Shoppi 3 3 3:40pm 3:49 4: 4:40 4:49 5: 5:40 5:49 6:		U Gig Sho 12

6:05

7:05

8:05

6:14

7:14

8:14

6:28

7:28

8:28

6:40

7:40

8:40

6:49

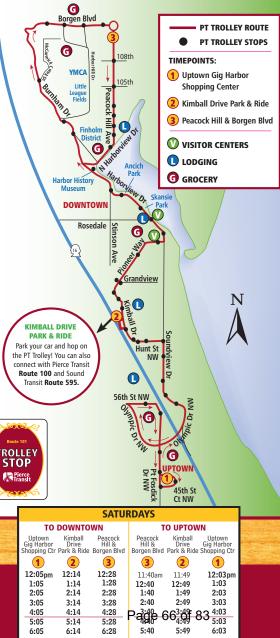
7:49

8:49

7:03

8:03

9:03





Project No. 638 Bus F the Chief Executive O LLC, Contract No. 17	ncrease the 2023 Capital Budget, Fleet Replacement 2023, and Authorize fficer to Execute a Contract with Gillig, 12, for the Purchase of Fifteen (15) 7, Compressed Natural Gas (CNG)	DIVISION: Maintenance SUBMITTED BY: Marah Harris, Fleet Manager
ATTACHMENTS:	N/A	RELATION TO STRATEGIC PLAN: Customer
	BUDGET INF	ORMATION
Is it Budgeted? 🖂 Y	•	Project Name or Number: 638 Bus Fleet Replacement 2023
	□Operating Budget	⊠Capital Budget
	FUNDING SOURCE:	EXPLANATION:
Current Budget Amount	\$7,704,850	An increase of the Capital Budget is needed to cover the costs for the buses. The contract spending authority includes a contingency in the amount of
Increase Project Budget Amount	\$5,836,324	\$604,000.00. The Total Project Budget is \$13,541,174. FTA Grant # WA-2021-065, WA-2023- 004, and 1730-2023-2.
New Total Project Budget	\$13,541,174	
Local Amount	\$ 2,659,014	
Grant	\$ 10,636,057	
Total Contract Authority Amount	\$ 13,295,071	

BACKGROUND:

The 2023 Capital Budget was anticipated to cover up to ten (10) forty-foot, low floor CNG replacement buses. With the current FTA Grant funding available we can increase the number of buses on the 2023 order to fifteen (15), this requires the increase to the budget to recognize the full expenditure.

Washington State Department of Enterprise Services (DES) has established a State Cooperative Purchasing Schedule currently available to Pierce Transit. Pierce Transit received authorization by DES to purchase fifteen (15) transit buses from DES's competitively procured Master Contract No. 06719-01 on May 5, 2023.

Pierce Transit seeks authority to enter into and execute Contract No. 1712 with Gillig, LLC, to purchase fifteen (15) forty-foot, low floor, CNG buses pursuant to Washington State DES State Cooperative Purchasing Schedule Master Contract No. 06719-01 Transit Buses: Heavy Duty that was competitively procured by DES. The buses are expected to be delivered fourth quarter of 2024 with anticipated in-service beginning December 2024.

STAFF RECOMMENDATION:

Staff recommend the approval to increase the Capital Budget, Project No. 638 to cover the cost of the needed vehicles, and the contract with Gillig, LLC.

ALTERNATIVES:

Without this budget amendment and contract the staff will not be able to purchase the needed replacement vehicles. This is not recommended as the buses being replaced are currently 16 to 17 years old with average miles of 690,000. Replacement is consistent with Pierce Transit's Replacement Policy. These vehicles are becoming more unreliable and expensive to maintain.

PROPOSED MOTION:

Move to: Authorize increasing the Capital Budget, Project No. 638 Bus Fleet Replacement 2023, to \$13,541,174, and authorizing the Chief Executive Officer to execute a contract with Gillig, LLC, Contract No. 1712, for the purchase of fifteen (15) forty-foot, Low Floor, Compressed Natural Gas (CNG) replacement buses for a contract spending authority amount of \$13,295,071.



DIVISION: Maintenance SUBMITTED BY: Brenda Lacey, Warranty Coordinator		
Replacement Vanpool Vehicles and up to Eleven (11) epartment of Enterprise Services Contract No. 05916.		
RELATION TO STRATEGIC PLAN: Financial		
ORMATION		
Project Name or Number: Vanpool and Support Vehicle Replacement 2023		
⊠Capital Budget		
EXPLANATION:		
The Vanpool Replacement project is included in the 2023 Capital Budget in the amount of \$1,933,230.00. The Support Vehicle Replacement project is included in the 2023 Capital Budget in the amount of \$626,830.00, for a combined total of \$2,560,060.		

BACKGROUND:

On February 13, 2023, the Board of Commissioners authorized the purchase up to fifty (50) Replacement Vanpool Vehicles in an amount not to exceed \$1,933,230.00 and to purchase up to eleven (11) Replacement Support Vehicles in an amount not to exceed \$626,830.00 from the Washington State Department of Enterprise Services Contract No. 05916, for a total not to exceed amount of \$2,560,060.00.

Since the Board approved this project, Pierce Transit has not been able to procure any Replacement Vanpool Vehicles or Replacement Support Vehicles due to ongoing supply chain issues and vehicle orders being cancelled by the vendors, thus the agency has not expended any of the funds that were authorized by the Board under Fact Sheet No. 2023-007.

The agency has found that Tesla has vehicles available on DES Contract No. 05916 that meet the needs of the agency and help fulfill the Zero Emission Transition Plan and APTA Sustainably Promise. Tesla's pricing is comparable to other electric vehicles on the market. The Agency has done its due diligence and compared prices of Tesla's versus other electric and hybrid vehicles and has determined that the pricing on the State Contract is fair and reasonable. We have compared pricing between the State Contract and Tesla directly, and other dealerships offering full electric/hybrid vehicles. There is also a Fleet for Business Platform that comes with the Tesla's so that we can manage and collect data, assign drivers and administrative roles. Tesla also offers a 90-day production and delivery of the vehicles.

The Agency seeks Board approval to purchase 10, five-passenger, Tesla, Model Y, Long range Replacement Support Vehicles, and 15, seven-passenger, Tesla, Model Y, Long range Replacement Vanpool Vehicles utilizing \$1,407,193.00 of the \$2,560,060 authorized under Fact Sheet 2023-007. The replacement vehicles identified for purchase in this proposal would reduce the Vanpool Replacement number from 50 to 35 and the Replacement Support Vehicles from eleven (11) to one (1) and do not increase the original project budget. Pierce Transit will continue to pursue vehicle purchases as opportunities arise from the DES Contract No. 05916, as approved by FS 2023-007, up to the remaining project budget of \$1,152,867) and up to 35 Replacement Vanpool Vehicles and one (1) Replacement Support Vehicle.

Pierce Transit conducted a cost comparison analysis of the Tesla vehicle models described in this proposal with other similar vehicles and found that the pricing is comparable. In addition, Tesla's have enhanced safety features, good structural integrity, and are appealing to many.

Ρον	wer	Туре	Passenger	Make	Model	Price	"Perfect World" Electric Range	On State Contract and Available?
E	V	SUV	5	Nissan	Ariya	\$57,410	216 miles	Yes
E	V	SUV	5	Tesla	Model Y Long Range	\$50,490	330 miles	Yes
E	V	SUV	5	VW	ID.4 PRO RWD	\$45,913	275 miles	Yes
PH	EV	SUV	5	Mitsubishi	Outlander	\$46,985	38 miles	Yes

EV	SUV	7	Tesla	Model Y	\$53,490	330 miles	Yes
Other 7 passenger EVs are significantly out of this price range. They would cost \$80k+							

_								
	PHEV	Van	7	Chrysler	Pacifica Hybrid	\$50,795	32 miles	No

Note: You cannot easily order 10-25 vehicles from a dealer like you can from the State contract. Non-electrified brands that are currently available on the State contract: Jeep, Mazda, Mitsubishi, Nissan, and VW. All are new brands to Pierce Transit.

Model	Purchase Price	Model	Purchase Price		
Tesla Model Y 5 Passenger	\$51,630+ tax	Chrysler Pacific Hybrid 7	\$50,795, no tax for		
_		Passenger	vanpool vehicles; tax for		
			support vehicles		
Tesla Model Y 7 Passenger	\$55,630	Ford Explorer Hybrid 7	\$55,395, no tax for		
_		Passenger	vanpool vehicles; tax for		
			support vehicles		

There are only two options for buying Tesla vehicles and that is through Washington State Department of Enterprise Services Contract No. 0516 or directly from Tesla, as they have no dealerships to view or buy new vehicles, it is all done on-line through their platform.

STAFF RECOMMENDATION:

Staff recommends purchasing 10, five-passenger, Tesla, Model Y Long Range, Relief Replacement Vehicles and 15, seven-passenger, Tesla, Model Y Long Range Vanpool Replacement Vehicles from the WA State DES Contract No. 05916.

ALTERNATIVES:

 Develop specifications and solicit bids ourselves; however, in the past Pierce Transit was not able to achieve the same discounts offered in the state contract due to combined statewide volume; and 2) Do not replace any of the vanpool or support vehicles; however, these vehicles will be beyond their useful life and require higher maintenance costs.

PROPOSED MOTION:

Move to: Authorize the Chief Executive Officer to Purchase 10, five-passenger, Tesla, Model Y, Long Range Relief Replacement Vehicles and 15, seven-passenger, Model Y, Long Range Replacement Vanpool Vehicles utilizing DES Contract No. 05916 in the amount of \$1,407,193.00, and acknowledging that staff will continue to pursue vehicle purchases when opportunities arise from DES Contract No. 05916, as approved by FS 2023-007, up to the remaining project budget of \$1,152,867.00 and up to 35 Replacement Vanpool Vehicles and one Replacement Support Vehicle.



MOBI Project Status and Funding Report July 2023

Project Sponsor: Adam Davis, Executive Director of Maintenance Project Manager: Brian Matthews, PE, Senior Project Manager



Maintenance and Operations Base Improvements (MOBI)

MOBI Project Objectives

- » Improve safety.
- » Add capacity for electric buses and other vehicles.
- » Reduce time required to service buses.
- » Provide ability to service articulated buses for future BRT routes.
- » Provide ability to support Sound Transit articulated and double decker buses.

MOBI Project Map and Phases:

LEGEND

BUILDINGS

- **BUILDING 1* VEHICLE MAINTENANCE** B1
- B2 BUILDING 2* - BUS WASH & FACILITIES MAINT.
- **BUILDING 3* FUEL & MONEY COUNTERS** B3
- B4 **BUILDING 4 - ADMIN / OPERATIONS**
- B5 **BUILDING 5 - ADMIN / TRAINING**
- B6 **BUILDING 6 - UNOCCUPIED / MISC**
- CNG COMPRESSED NATURAL GAS YARD
- F&W FUEL & WASH FACILITY

*BUILDING TO BE DEMOLISHED IN A LATER PHASE

PROJECTS COMPELETED / UNDER CONSTRUCTION

S

5

- SOUTH BASE PARKING IMPROVEMENTS $(\mathbf{1})$ & EV CHARGERS
- 23 BUILDING 4 PARKING IMPROVEMENTS
- **NEW FUEL & WASH BUILDING**
- **(4**) ELECTRIC BUS CHARGERS
- **(5**) BUILDING 6 IMPROVEMENTS

PROJECTS PROPOSED / PENDING FUNDING

- $(\mathbf{6})$ REORIENTED BUS PARKING
- 6.1) BUILDING 2 & 3 DEMO, UTILITIES, RESTORATION

B6

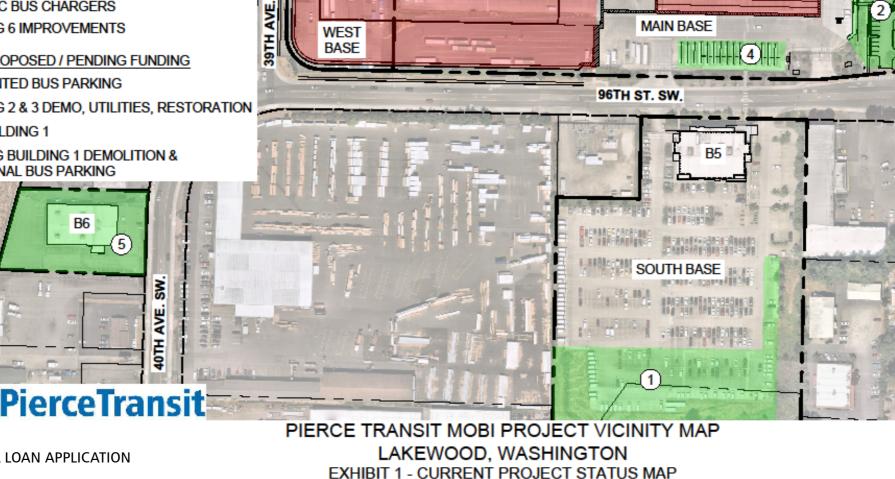
5

SV

AVE.

40TH

- (7)**NEW BUILDING 1**
- **EXISTING BUILDING 1 DEMOLITION &** (8) ADDITIONAL BUS PARKING



94TH ST. SW.

8

B1

(6.

B2

MAIN BASE

6)

CNG

F&W

3

SCALE: 1" = 150'

NORTH

TACOMA WAY

v



Project Status and Funding

Funding Summary

-

-

Phase	Project	Estimated Cost	Local Funding	Grant Funding	TIFIA Loan
Phase 1	Vehicle Charging	\$2,415,551	\$2,415,551		
Phase 2	Building 4 Parking & ADA	6,224,982	6,224,982		
Phase 3	Fuel & Wash	33,835,137	33,835,137		
Phase 4	Bus Charging	984,132	505,642	\$478,490	
Phase 5	Building 6 Improvements: Facilities	979,000	979,000		
Phase 6	Lot Reorientation & Building Demo	5,362,260	5,362,260		
Phase 7	New Maintenance Building	261,000,000	133,100,000		\$127,900,000
Phase 8	Demolish Old Maintenance Building	10,000,000	5,100,000		4,900,000
Total		\$320,801,062	\$187,522,572	\$478,490	\$132,800,000

Project Status: Complete

Phase 1–South Base Electric Vehicle Charging Stations and Facility Improvements

Project Cost: \$2,415,551 Funding: Local Pierce Transit

Improvements _

- » Installed 6 electric vehicle charge stations capable of charging 12 vehicles. (2 vehicles per station)
- » Constructed stormwater quality improvements.
- » Created 38 new parking spaces for Vanpool parking.
- » Improved area lighting and pedestrian safety.
- » Constructed public safety and maintenance equipment storage area.

Project Status: Complete

Phase 2–Building 4 Parking Facilities ADA and Capacity Improvements

Project Cost - \$6,224,982 Funding: Local Pierce Transit

Improvements -

- » Visitor parking expansion and increased pedestrian safety.
- » Secure parking for staff meeting ADA requirements.
- » Enhanced stormwater runoff treatment.
- » Includes Fuel and Wash building civil improvements.





Project Status: 99% Complete–Completion June 2023

Phase 3–New Fuel and Wash Facility and Parking

Project Cost - \$33,835,137 Funding: Local Pierce Transit

Improvements _____

- » Tripled the fueling capacity.
- » Provides 2 new mechanical bus wash lanes.
- » Provides 2 new lanes for detail cleaning operations.
- » Installed above-grade fuel tanks for greater environmental safety.
- » Improved site lighting and pedestrian safety.
- » New parking areas for SHUTTLES and support vehicles.





Project Status: Complete



Phase 4–New Electric Bus Charging Stations

Project Cost - \$984,132 Funding: Local Pierce Transit WSDOT Green Transportation Grant

Improvements _

- » 9 new bus charging stations.
- » Related pedestrian safety improvements.

Project Status: Ongoing–Approx. 20% Complete

Phase 5–Building 6 Improvements – New Facilities Maintenance Location

Project Cost - \$979,000 Funding: Local Pierce Transit

Improvements _

- » Upgrade existing building for Maintenance and Operations.
- » Improved welding and woodworking facilities.

Project Status: Anticipated start August 2023

Phase 6–Expand and Reorient Bus Parking Lot and Demolish Buildings 2 and 3





Improvements _

- » Safely abandon existing fuel tanks.
- » Reorient bus parking for fueling and operational efficiency.
- » Remove Buildings 2 and 3.
- » Increase bus parking.

Project Status: Anticipated start September 2023

Phase 7–Construction of New Maintenance and Operations Building

Project Cost - \$261,000,000 Funding: Local Pierce Transit: \$133,100,000 TIFIA Loan: \$127,900,000

Improvements _

» Construct an updated facility that enables staff to maintain an increased number and greater variety of fleet vehicles while improving efficiency and safety.





Project Status: Anticipated start 2028 (depending on funding)

Phase 8–Demolition of Old Maintenance and Operations Building

Project Cost - \$10,000,000 Funding: Local Pierce Transit: \$5,100,000 TIFIA Loan: \$4,900,000

Improvements _

- » Remove existing Building 1.
- » Create additional bus parking.



Public Safety Quarterly Report

Quarter 1 - 2023

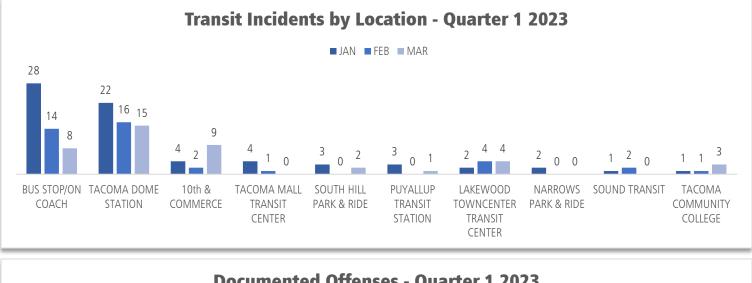


1

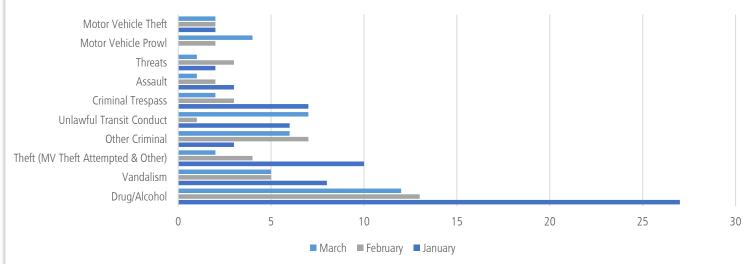
Employee Assaults

First quarter employee assaults -2. One operator assault, one public safety person

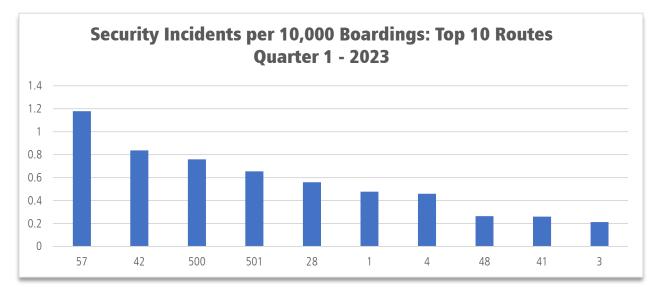
- Operator was spit on
- Public safety person was assaulted with a can.

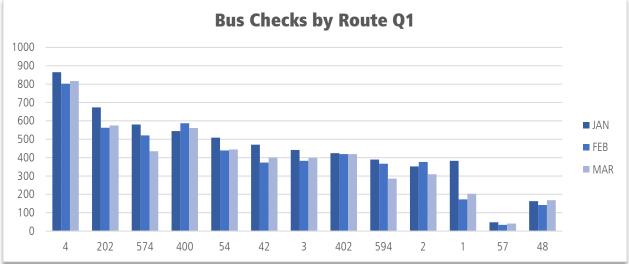


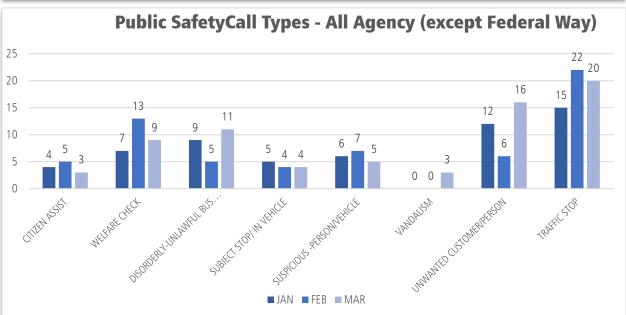
Documented Offenses - Quarter 1 2023



Pierce Transit Public Safety Quarterly Report: Q1, 2023 Page 81 of 83







Pierce Transit Public Safety Quarterly Report: Q1, 2023 Page 82 of 83

